

SOONERS (7-4, 6-2) VS. OREGON (10-1, 7-1) · Dec. 29, 2005 · 5 p.m., PST · San Diego, Calif. · Qualcomm Stadium

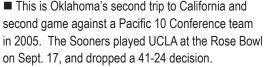
OKLAHO	MA SCHEDULE	
Sept. 3	TCU (ABC)	L, 17-10
Sept. 10	TULSA (FSN)	W, 31-15
Sept. 17	at UCLA (ABC)	L, 41-24
Oct. 1	KANSAS STATE (FSN)	W, 43-21
Oct. 8	Texas at Dallas (ABC)	L, 45-12
Oct. 15	Kansas at KC (TBS)	W, 19-3
Oct. 22	BAYLOR (FSN)	N, 37-30 2ot
Oct. 29	at Nebraska (ABC)	W, 31-24
Nov. 12	TEXAS A&M (ABC)	W, 36-30
Nov. 19	at Texas Tech (FSN)	L, 23-21
Nov. 26	OKLAHOMA ST. (ABC)	W, 42-14
Dec. 29	Oregon (ESPN)	5 p.m., PST

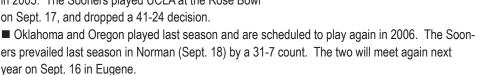
HOL	LIDAY	BOWL	SCHI	EDUL	E
_	~~			_	


HULIDAT	POMF 2015DOFF
Dec. 23	Practice 3-5:15 p.m.
Dec. 24	Practice 11:15 a.m1:15 p.m.
	Team Day at Sea World 2 p.m.
Dec. 25	Practice 2:15-4:15 p.m.
Dec. 26	Practice 10:15 a.m12:15 p.m.
	Team Day at San Diego Zoo 1 p.m.
Dec. 27	FCA Breakfast 8 a.m.
	USS Nimitz 11:30 a.m2 p.m.
	Practice 2:45-4:30 p.m.
Dec. 28	Coaches media conf., 10:30 a.m.
	SAIC Luncheon 12-1 p.m.
	Practice 4-4:30 p.m.
Dec. 29	Pacific Life Holiday Bowl, 5 p.m.
Dec. 30	Depart San Diego 9:15 a.m.
	Arrive in Norman, 5:45 p.m.

The Game

Oklahoma makes its 39th bowl appearance, but its first in the Pacific Life Holiday Bowl when the Sooners meet Oregon. This marks the seventh bowl game in seven seasons for Oklahoma under Bob Stoops. Before the current coach arrived in Norman, OU had gone four seasons without a bowl appearance.







Interview Procedures

Oklahoma's locker room is closed at all times. Requested coaches and players will appear in designated interview areas. Requests for interview subjects should be directed to the OU Athletics Media Relations staff.

- For this game, OU is represented in the press box by Kenny Mossman, associate athletics director; Jessica Summers, assistant media relations director and Jared Thompson, media relations graduate assistant.
- During the week of practice leading up to the game, interviews are restricted to the practice site and then only at designated times.

Staff Changes

Since the Oklahoma bowl guide went to press, there has been a change on the Sooner coaching staff. Offensive coordinator and quarterbacks coach Chuck Long was named the head coach at San Diego State on Dec. 17.

- Also on Dec. 17, OU head coach Bob Stoops announced that Kevin Wilson would assume offensive coordinator and play-calling duties. Wilson joined the OU staff at the end of the 2001 season (just prior to the 2002 Cotton Bowl game vs. Arkansas) as the co-offensive coordinator, running game coordinator and offensive line coach. He previously had offensive coordinator duties at Northwestern and Miami of Ohio.
- As of this writing, Stoops had yet to fill the vacancy left by Long's departure.
- Long is the fourth Oklahoma assistant to leave for a head coaching position since Bob Stoops came to OU. The other three are Mike Leach (Texas Tech), Mark Mangino (Kansas) and Mike Stoops (Arizona).

Bowl Travel

Oklahoma arrives in San Diego on Dec. 23 and will practice that day. The return is set for Dec. 30, the day after the game. The team headquarters in San Diego is the Sheraton San Diego Hotel and Marina.

SoonerSports.com . Official Web Site of the Oklahoma Sooners

THE GAME AT A GLANCE

Oklahoma Quick Facts

Location: Norman, Okla. Founded: 1890 Nickname: Sooners

Colors: Crimson (PMS 201) and Cream

Conference: Big 12 Enrollment: 31,400

Stadium: Gaylord Family - Oklahoma Memorial Stadium (Natural Grass/82,112)

President: David L. Boren
Director of Athletics: Joe Castiglione

Associate Athletics Director/Media Relations: Kenny Mossman Office Phone: 405.325-8231, Mobile: 405.249.5891

Website: www.SoonerSports.com

FOOTBALL INFORMATION

Offensive Formation: Multiple Defensive Formation: Multiple

Overall Record: 7-4

Conference Record (Standing): 6-2 (tied-second, Big 12 South Division)

COACHING STAFF

Name (Alma Mater, Year)	Title
Bob Stoops (lowa '83)	Head Coach
Brent Venables (Kansas State '92)	Associate Head Coach/
	Co-Defensive Coordinator/LB
Bobby Jack Wright (SW Texas State '73)	Assistant Head Coach/
	Co-Defensive Coordinator/DB
Kevin Wilson (North Carolina '84)	Offensive Coordinator/OL
Cale Gundy (Oklahoma '94)	Recruiting Coordinator/RB
Jackie Shipp (Langston '92)	Assistant Coach/DL
Kevin Sumlin (Purdue '86)	Special Teams Coordinator/TE
Darrell Wyatt (Kansas State '89)	Passing Game Coordinator/WR
Chris Wilson (Oklahoma '92)	Assistant Coach/DE

SCHEDULE & RESULTS

Date	Opponent (Opp. pre-bowl record)	VV/L	Score	Att.	١٧
Sept. 3	No. 15 TCU (10-1)	L	10-17	84,332	ABC
Sept. 10	Tulsa (7-4)	W	31-15	83,877	FSN
Sept. 17	at No. 11 UCLA (9-1)	L	24-41	56,522	ABC
Oct. 1	Kansas State (5-6)	W	43-21	84,501	FSN
Oct. 8	No. 2 Texas [^] (11-0)	L	12-45	75,452	ABC
Oct. 15	vs. Kansas* (6-5)	W	19-3	54,109	TBS
Oct. 22	Baylor (5-6)	W	37-30 (2 OT)	83,456	FSN
Oct. 29	at Nebraska (7-4)	W	31-24	77,438	ABC
Nov. 12	Texas A&M (5-6)	W	36-30	84,493	ABC
Nov. 19	at No. 18 Texas Tech (9-2)	L	21-23	52,625	FSN
Nov. 26	Oklahoma State (4-7)	W	42-14	84,875	ABC
^ SBC Red	River Shootout at Dallas, * at Ar	rowhead	d Stadium at	Kansas Ci	ity

STATISTICAL LEADERS

Rushing Adrian Peterson	Att. 197	Yds. 1,024	Avg. 5.2	T [5	Long 84
Passing Rhett Bomar	Comp. 150	Att. 278		Pct. 54.0	Yds. TD 1,789 9	Eff. 112.22
Receiving Malcolm Kelly	Rec. 26	Yds . 392	Avg. 15.1	TI 2	3	Long 42
Tackles Rufus Alexander	UT 50	AT T 43 9	T TFL 3 17-51		S PD 5-36 8	FF FR 2 1-0

Oregon Quick Facts

Location: Eugene, Ore.
Founded: 1876
Nickname: Ducks
Colors: Green and Yellow
Conference: Pacific-10
Enrollment: 20.033

Stadium: Autzen Stadium (54,000) President: Dave Frohnmayer Director of Athletics: Bill Moos

Sports Information Director: David Williford

Office Phone: 541.346.2251, Mobile: 541.954.9834

Website: www.goducks.com

FOOTBALL INFORMATION

Offensive Formation: Spread Option Defensive Formation: 4-3

Overall Record: 10-1

Conference Record (Standing): 7-1 (second, Pacific-10 Conference)

COACHING STAFF

Name (Alma Mater, Year)	Title
Mike Bellotti (UC-Davis '73)	Head Coach
Neal Zoumboukos (UC-Davis '68)	. Assistant Head Coach/TE
Nick Aliotti (UC-Davis '76)	Defensive Coordinator
Gary Crowton (BYU '83)	Offensive Coordinator
Gary Campbell (UCLA '73)	Running Backs
Dan Ferrigno (San Francisco State '75)	Wide Receivers
Michael Gray (Oregon '84)	Defensive Line
Steve Greatwood (Oregon '80)	Offensive Line
John Neal (BYU '80)	Secondary
Don Pellum (Oregon '85)	Linebackers

SCHEDULE & RESULTS

Date	Opponent (Opp. pre-bowl record)	W/L	Score	Att.	TV
Sept. 1	at Houston* (6-5)	W	38-24	19,981	ESPN2
Sept. 10	Montana (8-4)	W	47-14	58,169	
Sept. 17	No. 23 Fresno State (8-3)	W	37-34	58,201	TBS
Sept. 24	No. 1 USC (11-0)	L	13-45	59,129	ABC
Oct. 1	at Stanford (5-6)	W	44-20	27,690	
Oct. 8	at Arizona State (6-5)	W	31-17	62,789	FSN
Oct. 15	Washington (2-9)	W	45-21	58,269	
Oct. 22	at Arizona (3-8)	W	28-21	48,052	
Nov. 5	California (7-4)	W	27-20 (OT)	58,309	ABC
Nov. 12	at Washington State (4-7)	W	34-31	27,595	FSN
Nov. 19	Oregon State (5-6)	W	56-14	58,525	FSN
* Plank Cor	schoo Association Football Class	in			

STATISTICAL L	EADE	ERS						
Rushing	Att.	Yds.	Avg		TD .	Avg./G	Long	
Terrence Whitehead	144	636	4.4		4	63.6	38	
Passing	Comp.	Att.	Int.	Pct.	Yds.	. TD	Eff.	
Kellen Clemens	185	289	4	64.0	2,406	5 19	152.87	
Receiving	Rec.	Yds.	Avg		TD .	Avg./G	Long	
Demetrius Williams	55	1,032	18.8	}	10	93.8	61	
Tackles	UT	AT T	T TFL	. Int.	S	PD	FF FR	
Anthony Trucks	51	34 8	5 14-6	7 1-0	11-60	3	4 2-0	

THE GAME AT A GLANCE

GAME BASICS

Teams:

Oklahoma Sooners (7-4, 6-2, 2nd Big 12 South) No. 23 BCS

Oregon Ducks (10-1, 7-1, 2nd in Pac 10) No. 5 BCS

No. 6 Associated Press

No. 5 ESPN/USA Today Coaches

Date: Thursday, December 29, 2005 Time: 5 p.m. PST, 7 p.m. CST Location: San Diego, Calif. Venue: Qualcomm Stadium (71,561)

Television: ESPN

Keith Jackson (play-by-play) Dan Fouts (analyst) Todd Harris (sideline)

Oklahoma Radio: Sooner Sports Network

Bob Barry, Sr., (play-by-play) Merv Johnson (analyst) Mark Rodgers (sideline reporter)

National Radio: ESPN Mark Champion (play-by-play) Gerry DiNardo (analyst) Dave Ryan (sideline)

PLHB FYI

The game will start shortly after 5 p.m., on Dec. 29 ... stadium gates will open at 3 p.m. ... minimum payout per team is \$2 million ... each school was allocated 10,680 tickets ranging in price from \$20-\$48 ... OU is the designated home team and will wear crimson jerseys ... Qualcomm Stadium runs east/west and Oklahoma will occupy the south (press box side) bench ... OU fans will be seated on the south side ... Oklahoma is housed at the Sheraton San Diego Hotel and Marina: Oregon is at the San Diego Marriott and Marina ... Oklahoma's practice site is at San Diego State; Oregon will practice at UC-San Diego ... for the 10th time in 12 games, Oklahoma will be playing on natural grass (only exceptions were at Nebraska and Texas Tech).

OU ESSENTIALS

Oklahoma has seven national championships (1950, 1955, 1956, 1974, 1975, 1985, 2000) ... the Sooners have 39 conference titles, 39 bowl appearances (including this one) and 23 bowl victories ... OU ranks No. 7 in all-time victories with 754, No. 1 since WWII with 512, and No. 1 in victories since 2000 (62) ... OU has produced 141 All-Americans over 111 seasons with 63 national award winners, including four Heisman Trophy winners ... no school has produced more Butkus (four), Thorpe (three) or Nagurski (two) winners, and only three schools have more Heismans ... this will be OU's 41st consecutive televised game.

Team Category	OU	NCAA Rank	Big 12 Rank	UO	NCAA Rank	Pac 10 Rank
Scoring	27.8	52	6	36.4	9	3
Scoring Defense	23.9	49	6	23.7	47	3
Scoring Margin	3.9	na	na	12.7	na	na
Scoring By Quarter	88-65-50-93-10	na	na	102-99-122-70	na	na
Opponent Scoring By Quarter	43-60-55-102-3	na	na	65-65-69-62	na	na
Total Offense	354.5	72	6	449.0	15	4
Total Defense	304.8	16	2	357.4	48	3
First Downs	19.3	na	na	23.0	na	na
Opponent First Downs	17.2	na	na	19.2	na	na
Rushing Attempts	486	na	na	395	na	na
Rushing Offense	181.6	33	4	138.9	69	6
Rushing Defense	91.2	5	2	134.1	41	4
Rushing Touchdowns	26	na	na	15	na	na
Opponent Rushing Touchdowns	10	na	na	11	na	na
Yards Per Rush	4.1	na	na	3.9	na	na
Opponent Yards Per Rush	2.8	na	na	4.0	na	na
Completions-Attempts-INT	162-306-10	na	na	278-438-9	na	na
Opp. Completions-Attempts-IINT	207-394-12	na	na	235-413-22	na	na
Passing Yards	172.9	97	11	310.1	7	3
Opponent Passing Yards	213.6	57	5	223.3	71	2
Pass Efficiency	108.3	93	10	145.1	17	4
Pass Efficiency Defense	112.5	27	6	113.0	28	2
Completion Percentage	52.9%	na	na	63.5%	na	na
Opponent Completion Percentage	52.5%	na	na	56.9%	na	na
Touchdown Passes	9	na	na	27	na	na
Opponent Touchdown Passes	19	na	na	21	na	na
Kickoff Returns	18.6	100	11	25.5	7	2
Opponent Kickoff Returns	18.0	16	na	22.8	97	na
Punt Returns	6.8	86	12	11.6	25	5
Opponent Punt Returns	7.2	35	na	10.5	76	na
Interception Returns	12-18.3	na	na	22-17.4	na	na
Opponent Interception Returns	10-11.2	na	na	9-11.7	na	na
Fumbles-Fumbles Lost	29-12	na	na	18-9	na	na
Opponent Fumbles-Fumbles Lost	22-10	na	na	17-8	na	na
Turnover Margin	0.00	56	7	+1.09	10	2
Penalties-Yards	92-790	100	9	93-853	110	8
Opponent Penalties-Yards	88-668	na	10	100-903	na	1
Punts-Average	64-42.8	na	na	42-35.0	na	na
Opponent Punts-Average	71-42.4	na	na	63-38.0	na	na
Net Punting	37.8	11	3	30.8	108	8
Opponent Net Punting	37.6	na	na	32.3	na	na
Time of Possession	31:45	na	2	29:15	na	7
Opponent Time of Possession	28:15	na	na na	30:45	na	
Third Down Conversions	62-174/36.0%	86	7	74-173/42.8%	29	na 3
Opp.Third Down Conversions	53-163/33.0%	17	4	60-167/35.9%	40	2
Fourth Down Conversions	12-19/63.2%	16	5	8-16/50.0%	56	7
Opp. Fourth Down Conversions	5-13/38.5%	26	2	8-21/38.1%	24	
			2			
Sacks By-Yards Opponents Sacks By-Yards	42-255 21-170	4	5	31-212 17-86	25	4 2
Field Goals	13-21	na	11	23-33	na	6
		na			na	
Opponent Field Goals	14-18	na	na	10-16	na	na
PAT Attempts Opponint DAT Attempts	35-36	na	na	37-41	na	na
Opponent PAT Attempts	25-26	na	na	33-33	na	na

SEASON NOTES

The Oklahoma-Oregon Series

- OU leads the series, 5-0. All five previous games took place in Norman, Okla.
- These two teams are scheduled to play Sept. 16, 2006, in Eugene, Ore.
- These two teams played on Sept. 18, 2004, with Oklahoma posting a 31-7 victory in Norman. Adrian Peterson carried 24 times for 183 yards and two touchdowns. OU rushed for 214 yards and passed for 213.

Oklahoma's Most Recent Game

Oklahoma throttled Oklahoma State, 42-14, in the regular season finale at Norman on Nov. 26.

- In the 100th renewal of the Bedlam series, OU picked up its 77th win against its in-state foe.
- Adrian Peterson earned Walter Camp National Player of the Week honors when he carried 24 times for 237 yards. He scored on touchdown runs of 84 (longest rush of his career and the longest by a Big 12 player this season) and 71 yards.
- Rhett Bomar completed 13-of-21 passes for 298 yards and three touchdowns. Two of this throws were dropped, including one that would have likely gone for a 70-yard touchdown. Bomar also rushed twice for 29 yards.
- Oklahoma's defense allowed the Cowboys just 13 yards on 13 rushes and only 139 total yards, 56 of which came on one play. OU rolled up 560 yards with 354 of those coming on the ground.

Sooner Trends

- · Oklahoma won five of its last six games.
- Five Sooner games this season were decided by seven points or less. OU was 3-2 in those games.

Sooners Played Most Difficult Schedule

Oklahoma's schedule ranks No. 1 nationally (see chart).

- The four teams that defeated OU are a combined 38-5 and all are ranked.
- Last season, Oklahoma's end-of-year schedule strength ranked No. 11. That ranking was No. 23 in 2003, No. 37 in 2003, No. 60 in 2001 and No. 21 in 2000.
- The 2006 schedule includes a home game with Washington and a road game at Oregon.

Stoops Era Attendance Eclipses Three Million

Oklahoma has sold out all 42 home games of Bob Stoops' tenure and during the 2005 Tulsa game the total attendance for that period exceeded three million. The total stands at 3,312,808. OU has exceeded its listed capacity of 82,112 in 17 straight games.

Oklahoma Picks Up Win. No. 750

The win over Tulsa was the 750th all-time for Oklahoma. The Sooners' all-time record now stands 756-288-53. OU is one of just eight schools with 750 victories. With 1,097 games played, the Sooners are just three away from 1,100. Nineteen other schools have played 1,100 games.

OU Brand Among the Nation's Most Popular

The Collegiate Licensing Co., announced its top-selling entities for the most recent fiscal year and the OU brand ranks a highest-ever No. 5. North Carolina is tops followed by Michigan, Texas, Georgia and Oklahoma. Some of the Sooner proceeds benefit Bizzell Library on the OU campus.

OKLAHOMA-OREGON SERIES

A look at the previous Oklahoma-Oregon games. All five were played in Norman, Okla.

Sept. 18, 2004	No. 2 Oklahoma 31, Oregon 7
Sept. 13, 1975	No. 1 Oklahoma 62, Oregon 7
Sept. 23, 1972	No. 2 Oklahoma 68, Oregon 3
Sept. 17, 1966	Oklahoma 17, Oregon 0
Oct. 4, 1958	No. 1 Oklahoma 6, Oregon 0

SOONER BESTS VS. OREGON

Rushing Yards	183, Adrian Peterson, 2004
Scoring	12, A Peterson, 2004;
	D. Shepard, 1981
Passing Yards	213, Jason White, 2004
Completions	17, Jason White, 2004
TD Passes	1, Jason White, 2004
Receptions	6, Mark Clayton, 2004
Receiving Yards	91, Mark Clayton, 2004
Receiving TD	1, James Moses, 2004
Tackles	11, Donte Nicholson, 2004
Tackles for Loss	2, L. Birdine, 2004; R. Bryan, 1981
Sacks	1, Rick Bryan, 1981
Interceptions	2 by several players
Longest FG	49, Michael Keeling, 1981

NCAA'S TOUGHEST SLATES

A look at the most difficult schedules played this season according to the NCAA:

	Opp. Record
1. Oklahoma	69-36 (.657)
2. Michigan	71-38 (.651)
3. Stanford	62-34 (.646)
4. Arkansas	61-36 (.629)
5. Ohio State	69-41 (.627)

WINNING ALL DAY AND ALL

Night Games	
Overall:	53-17-2 (.750)
In Norman:	17-4 (.810)
Stoops Era Overall:	25-3 (.893)
Stoops Era Home:	15-0 (1.000)
Day Cames	

Day Gailles	
Overall:	694-270-51 (.709)
Stoops Era Overall:	40-11 (.784)
Stoops Era Home:	22-1 (.957)

SEASON NOTES

YOUTH IN ACTION

The number listed after the opponent is the total who participated. The first number left of the slash indicates the number who played from that category, the second the number who started:

Орр.	1st Yr. Pyrs.	RFr.	TFr.
TCU (52)	15/5	6/2	8/0
Tulsa (56)	18/4	6/2	10/1
UCLA (51)	16/5	5/2	9/3
Kansas St. (57)	18/5	5/1	10/4
Texas (51)	14/4	5/2	9/2
Kansas (47)	14/5	3/2	9/2
Baylor (49)	18/5	4/2	10/2
Nebraska (53)	18/5	4/2	11/2
Texas A&M (55)	14/4	4/1	8/2
Texas Tech (54)	15/5	4/1	9/3
Oklahoma St. (56)	18/5	5/1	11/3

FIRST-YEAR PLAYERS

Name	Year GP/GS	
DE C.J. Ah You	Jr.	11/11
DT Cory Bennett	RFr.	11/1
QB Rhett Bomar	RFr.	11/10
OT Branndon Braxton	Fr.	11/3
WR Quentin Chaney	RFr.	8/1
FB Matt Clapp	Fr.	8/0
OL Jon Cooper	Fr.	7/2
DE Alan Davis	RFr.	8/0
DE Auston English	Fr.	3/0
FS Nic Harris	Fr.	11/2
WR Lendy Holmes	RFr.	11/1
WR Juaqin Iglesias	Fr.	11/3
WR Manuel Johnson	Fr.	10/0
WR Malcolm Kelly	Fr.	10/5
LB Curtis Lofton	Fr.	11/0
RB Allen Patrick	Jr.	10/0
OG J.D. Quinn	RFr.	11/4
LB Ryan Reynolds	Fr.	11/0
OL George Robinson	Fr.	10/0
SS Reggie Smith	Fr.	11/9

FIRST CAREER STARTS

Name	Pos.	Game
C.J. Ah You	DE	TCU
Lewis Baker	SS	TCU
Cory Bennett	DT	TCU
Rhett Bomar	QB	Tulsa
Branndon Braxton	OT	Tulsa
Chris Chester	OG	TCU
Jon Cooper	С	Texas A&M
Joe Jon Finley	TE	Tulsa
Cody Freeby	Р	TCU
Jacob Gutierrez	RB	Texas
Nic Harris	FS	Kansas State
Lendy Holmes	WR	TCU
Juaqin Iglesias	WR	Texas
Donta Hickson	RB	Kansas
Malcolm Kelly	WR	UCLA
Zach Latimer	LB	TCU
Demarrio Pleasant	LB	UCLA
J.D. Quinn	OG	Texas
Reggie Smith	SS	UCLA
Calvin Thibodeaux	DE	TCU
Darien Williams	FS	TCU
D.J. Wolfe	СВ	TCU

Injury Bug Bites

Oklahoma players have combined to miss 39 full games this season due to injury. There are another six who missed partial games (more than half of the game).

- Several positions have been impacted, but none like the center spot. Jon Cooper, the third player to hold the position this season, went down with a dislocated/fractured right ankle in the second quarter of the Texas Tech game. He was replaced by Chris Bush, who was nursing a broken hand. Bush had replaced Chris Chester, who was sidelined for four weeks with a knee injury, then broke his hand in the week leading up to the Texas Tech game. OU has backups J.D. Quinn and Kelvin Chaisson, both of whom played the center during the spring, ready to go if needed. If someone other than Bush or Chester plays the spot (Cooper is out for the year), it will represent the fourth different player to snap the ball (other than special teams) this season.
- Going four-deep is not unprecedented this season. OU started fourth-string running back Jacob Gutierrez against Baylor (his first start came agaisnt Texas as a wingback). He ran for 173 yards and two touchdowns in that game. But that didn't make him immune to injury as he suffered a dislocated elbow at Nebraska the next week.
- OU was without leading rusher Adrian Peterson for all or more than half of four games (ankle) and has been without leading receiver Travis Wilson for one full game and nearly half of another.

Sooner Youth Movement

Last February's recruiting class was lauded as one of the nation's best, and that talent has found its way to the field with 12 true freshmen seeing game action so far this season, which ranks No. 7 in the nation. Eleven true freshmen started games, which ranks No. 2 nationally.

Sooners Taking a Different Position

Paul Thompson's move from QB (he's still the No. 2) to WR and Allen Patrick's change from DB to RB continues a venture that has been successful under Bob Stoops -- players changing positions. Here is a look at some of the more successful moves over the last seven seasons:

Player	Began as	Became	Note
Lewis Baker	LB	SS	Starting at strong safety for this team.
Mark Bradley	DB	WR	Drafted by Chicago after last season.
Jammal Brown	DL	RT	Outland winner, first round pick by NO.
Chris Chester	TE	С	Started at guard and center this season.
Brandon Daniels	QB, DB	WR, KR	Set OU season KOR mark (508 yards).
Curtis Fagan	СВ	WR	Top five in OU history (receptions, yards).
Cory Heinecke	LB/LS	DE	Started for 2000 national title team.
Josh Norman	RB	WR	Signed with San Diego as a tight end.
Allen Patrick	DB	RB	Strong outings vs. Baylor, Okla. St.
Paul Thompson	QB	QB/WR	Has started at QB and WR this season.
Frank Romero	DL	OL	All-Big 12 player who signed with PHI.
Jimmy Wilkerson	LB	DE	Drafted by Kansas City.
D.J. Wolfe	RB	СВ	Started every game this season at corner.
Andre Woolfolk	WR/CB	СВ	Drafted by Tennessee.

Current players in italics.

OFFENSE NOTES

About the Sooner Offense

- Under Bob Stoops, OU has produced its career leader in passing and receiving, while also turning out the fourth ranked rusher in school history and the school record holder for single season rushing yards.
- OU has scored at least one touchdown in 91 consecutive games dating back to Nov. 7, 1998.
- Under Stoops, OU has rushed for 200 yards 27 times, including 22 over the last four seasons.
- Also under Stoops, OU has 93 TDs of 25-plus yards and 210 scoring drives that took less than two minutes.

More Milestones for Peterson

Sophomore RB Adrian Peterson now has 2,949 yards for his career and needs just 51 to reach 3,000. He has eclipsed 1,000 yards (1,024) for a second straight season.

- Since missing all or more than half of four straight games with ankle injuries, he has now ripped off four straight 100-yard performances..
- Despite all of the missed time, Peterson logged more rushing yards this season than any other Big 12 running back.
- He had two, 200-yard games this season -- 220 vs. Tulsa, 237 vs. Oklahoma State.
- With 15 touchdowns this season, Peterson has one more than he scored in 13 games last season
- During the off-season, he had surgery on his left shoulder, which precluded his participation in spring practice.

AD: What If?

Adrian Peterson missed all or part of four games and is averaging 102.4 yards per game. In the games in which Peterson was deemed healthy, his per game average was 140.0 yards. Over 11 games, that average would project to 1,540 yards, rather than his current 1,024.

Injured	Att./Yards/TD
Kansas St.	8-51-1
(injured, left in sec	cond quarter)
Texas	3-10-0
Kansas	5-(4)-0
Baylor	DNP
Average	5.3/19.0/1
Healthy	AttYards-TD
TCU	22-63-1
Tulsa	32-220-3
UCLA	23-58-1
Nebraska	24-146-2
Texas A&M	27-148-2
Texas Tech	29-108-2
Oklahoma State	24-237-2
Average	26.1/123.8/11

Two Times 2,000

With Kejuan Jones (2,295) and Adrian Peterson (2,949) both over 2,000 career rushing yards, it marks the first time since 1987 that two concurrent Sooners eclipsed the figure. Lydell Carr finished with 2,910 and Jamelle Holieway with 2,713 that year. It also happened in 1986 when Carr and Spencer Tillman both eclipsed 2,000.

• Both continue ascensions up the career rushing touchdown list at OU. Jones is tied at for sixth with Steve Davis with 35. Peterson has 29. He needs one to crack the top 15.

Rushing Game Revival

- Against Kansas, Donta Hickson (18-59) and Kejuan Jones (16-51) both eclipsed 50 yards while splitting the reps. A case could be made that one back might have made it over the century mark.
- The following week against Baylor, OU got 205 yards on the ground for its third 200-yard performance.
- Jacob Gutierrez went for 173 on yards on 30 carries against Baylor. Prior to that game, the soph's career numbers (all this season) were 14 rushes for 73 yards.
- Adrian Peterson carried 24 times for 146 yards at Nebraska and the Sooners had 45 for 180.
- Against Texas A&M, Oklahoma racked up 211 yards and three touchdowns on 48 attempts. Peterson carried 27 times for 135 and two scores.
- At Texas Tech, the Sooners ran for 162 yards. Adrian Peterson led the way with 108, but QB Rhett Bomar, due

in large part to no sacks, also finished on the plus side of the ledger wtih 25.

• Against Oklahoma State, OU broke loose for 354 rushing yards, 237 by Adrian Peterson.

Surprising Sacks Numbers

Oklahoma has surrerendered 21 sacks this season, which is definitely higher than the nine of 2004, but considering all of the injuries and youth in the line, it isn't all that bad. Currently, it rates as the fourth-best season for low sacks during the Stoops tenure. OU, which did not allow a sack in either of its final two regular season games, has allowed just three sacks over its last four.

MOST POINTS IN THE STOOPS

77 vs. Texas A&M, 2003
68 vs. Texas-El Paso, 2002
65 vs. Texas, 2003
63 vs. Houston, 2004
63 vs. Texas, 2001
60 vs. Texas Tech, 2002
59 vs. UCLA, 2003
58 vs. Tulsa, 2001
56 vs. Texas Tech, 2003
56 vs. Baylor, 2001
53 vs. Iowa State, 2003
52 vs. Fresno State, 2003

STOOPS' RECORD SETTERS

OU offensive records set under Bob Stoops:

Rushing Yards

Season: 1,925, Adrian Peterson, 2004

Rushing Touchdowns

Game: 6, Quentin Griffin vs. Texas, 2000

100-Yard Rushing Games

Season: 12, Quentin Griffin, 2002

Passing Yards

Game: 429, Josh Heupel vs. Louisville, 1999

Season: 3,850, Josh Heupel, 1999 Career: 7,922, Jason White, 1999-04

Completions

Game: 39, Josh Heupel vs. Mississippi, 1999

Season: 349, Josh Heupel, 1999 Career: 654, Josh Heupel, 1999-00

Completion Percentage

Season: .654, Jason White, 2004 Career: .638, Josh Heupel, 1999-00

Touchdown Passes

Game: 5, four times

Season: 40, Jason White, 2003 Career: 81, Jason White, 1999-04

Receptions

Game: 11 by two players

Season: 83, Mark Clayton, 2003 Career: 221, Mark Clayton, 2001-04

Receiving Yards

Game: 190, Mark Clayton vs. Texas, 2003 Season: 1,425, Mark Clayton, 2003

Career: 3,241, Mark Clayton, 2001-04

Touchdown Receptions

Game: 4, Trent Smith vs. Kansas, 2001

Season: 15, Mark Clayton, 2003 Career: 31, Mark Clayton, 2001-04

Total Offense

Game: 410, Josh Heupel vs. Louisville, 1999

Season: 3,773, Josh Heupel, 2000 Career: 7,877, Jason White, 1999-04

All-Purpose

Season: 2,148, Quentin Griffin, 2002

OFFENSE NOTES

Top Frosh QBs

150-278-8, 54.0%, 9 TD, 1,789 yds.

90-200-9, 45.0%, 7 TD, 1,375 yds.

91-196-10, 46.4%, 8 TD, 1,271 yds.

54-109-3, 49.5%, 4 TD, 904 vds.

27-64-2, 42.9%, 6 TD, 608 yds.

1. Rhett Bomar, 2005

3. Justin Fuente, 1996

4. Cale Gundy, 1990

5. Jamelle Holieway, 1985

2. Eric Moore, 1995

OKLAHOMA'S FROSH QUARTER-

Player	Season	Games Played
Darrell Royal	1946	1
Troy Aikman	1984	1
Jamelle Holieway	1985	8
Charles Thompson	1987	3
Steve Collins	1989	5
Tink Collins	1989	3
Cale Gundy	1990	5
Eric Moore	1995	11
Justin Fuente	1996	8
Jake Sills	1998	4
Rhett Bomar	2005	10

CENTURY MARK RECEIVERS

Oklahoma has had 70 games in its history in which a receiver tallied 100 receiving yards. Thirty of those have come on Bob Stoops' watch:

Receiver	Yards	Game
Malcolm Kelly	118	Texas A&M, 2005
Travis Wilson	103	UCLA, 2005
Mark Clayton	106	Colorado, 2004
Travis Wilson	135	Nebraska, 2004
Mark Clayton	102	Texas A&M, 2004
Mark Bradley	128	Oklahoma St., 2004
Mark Clayton	112	Kansas, 2004
Mark Clayton	122	Houston, 2004
Mark Clayton	104	Kansas State, 2003
Mark Clayton	130	Texas Tech, 2003
Mark Clayton	112	Baylor, 2003
Mark Clayton	166	Texas A&M, 2003
Mark Clayton	190	Texas, 2003
Mark Clayton	110	Missouri, 2003
Mark Clayton	118	UCLA, 2003
Mark Clayton	110	Fresno State, 2003
Brandon Jones	121	North Texas, 2003
Will Peoples	107	Missouri, 2002
Mark Clayton	129	Alabama, 2002
Mark Clayton	108	Baylor, 2001
Trent Smith	104	Tulsa, 2001
Antwone Savage	138	Kansas State, 2001
Josh Norman	120	North Texas, 2001
Quentin Griffin	111	North Texas, 2001
Andre Woolfolk	110	Baylor, 2000
Antwone Savage	116	Kansas State, 2000
Andre Woolfolk	102	Arkansas State, 2000
Brandon Daniels	109	Mississippi, 1999
Antwone Savage	100	Texas, 1999
Jarrail Jackson	148	Colorado, 1999

Bomar Sooner

A look at RS-FR quarterback Rhett Bomar, who came off the bench in the opener, but has since been the starter:

- Since completing 7-of-18 passes in his first two games, he has hit 50%+ in seven of the last nine.
- He has positive rushing yards in seven of 11 games.
- He had a string of 73 throws without an interception snapped against Texas when one of his tosses bounced off a Sooner receiver into the hands of a Longhorn.
- In a two-game stretch vs. UCLA and Kansas St., he was 32-of-51 for 380 yards with one TD and no INT.
- He has 14 rushes of more than 10 yards with a long of 42 vs. K-State. He had a 32 yard-run vs. Texas A&M and

a 28-yarder vs. TCU. Only twice during the previous two seasons did a starting Sooner QB have rushes of 10 or more yards (Jason White 10 vs. Texas in 2003 and 12 USC last season). White finished in positive rushing numbers just five times over those two seasons (once in '03 and four times in '04). Bomar has had a positive rushing number in seven of his 10 starts.

- That 2001 Kansas game was the most recent time that a Sooner QB led the team in rushing (White 12-117) until Bomar's 67 yards topped OU in this year's Kansas State tilt.
- Bomar rushed for touchdowns in back-to-back games (UCLA and Kansas State), a first at OU since Nate Hybl did it against Air Force and North Texas in 2001.
- Bomar has 166 rushing yards and four TD. Paul Thompson is the top rushing QB by yards during the Stoops era with 183 in 2003. Josh Heupel is next with 144 in 2000, then Bomar. Heupel was the top TD scorer with seven in 2000 and five in 1999. Bomar is next.

Back Catch Fever

OU's top receiving running backs:
1. Quentin Griffin, 1999-02 169-1.337

2. James Allen, 1993-96 63-589 3. Kejuan Jones, 2002- 50-483 3. J. D. Runnels, 2002- 50-433

5. Renaldo Works, 2000-03 46-413

The Good Hands Backs

RB Kejuan Jones and FB J.D. Runnels rank as two of the most potent backfield receivers in Oklahoma history (see chart at right). Quentin Griffin is the leader in catches, yards and touchdowns. He had seven receiving TDs. Runnels has four and is tied for second among the backs with James Allen. Jones has one.

Receptions

1. Mark Clayton, 2001

2. Antwone Savage, 1999

Young But Catching On

The receiving corps is another place where Oklahoma's youthfulness manifests itself. Nine of the 16 players with a catch this season have at least two years of eligibility remaining after this season.

- The nine touchdown throws have gone to a sophomore (two), a true freshman (five) and a senior (two).
- Malcolm Kelly is the first freshman since Steve Rhodes in 1975 to lead OU in receiving. Rhodes, who played during the wishbone days, had six receptions. Kelly had eight in the Nebraska game alone.

Patchwork Trenches

Due in large part to injuries, OU has had five different starting line-ups along its offensive line. Last year's team had

3. Curtis Fagan, 1999 32 4. Damien Mackey, 1999 30 5. Malcolm Kelly, 2005 26 22 6. Tinker Owens, 1972 Yards 1. Mark Clayton, 2001 524 2. Antwone Savage, 1999 502 420 3. Tinker Owens, 1972 4. Malcolm Kelly, 2005 392 4. Curtis Fagan, 1999 392

Top Frosh WRs

46

37

three different lineups through 13 games. Vince Carter ended his career last season with 26 straight starts at center. Three different players have started at that position this season. And the Sooner offensive linemen have played a number of positions during their respective careers:

- LG Davin Joseph has 28 starts at right guard, 10 at left tackle and one at left guard.
- RG Chris Bush has five starts at left guard, six at right guard and eight at center. Bush has four starts at right guard and six at center this season.
- C Chris Chester has four starts at RG, three at C. He's the only lineman on the team with a touchdown, coming on a fake FG at Missouri in 2002 when he played TE and caught a pass.
- OT Chris Messner started the 2003 Alabama game at left tackle, then got the nod at right tackle in this year's season opener and has since returned to the lineup in that same slot.

DEFENSE NOTES

About the Sooner Defense

- Oklahoma has forced at least one turnover in 80 of Bob Stoops' 90 games and has at least one interception in 59 of the last 77 games. OU has multiple picks in 20 of its last 47 outings.
- Opponents completed 50 percent or more of their passes in less than half of their games against Stoops-coached teams -- 42 times in 90 games.
- Foes scored less than 14 points in 48 of the games.
- OU has eight shutouts under its current coach. During that same period, the opponents failed to score more than seven points 26 times.
- This season Oklahoma is ranked No. 5 nationally in rushing defense (91.2) despite the fact that the Sooners have played four of the top 55 rushing teams, including No. 3 Texas.

Several Numbers Compared Favorably with 2004

- Through 13 games last season, Oklahoma logged eight interceptions. Through 11 games of this season, the Sooners have 12. Perhaps more important that the actual number has been the yards gained after a pick. Last year's team logged 120 return yards with no touchdowns. This teams has 220 return yards and three touchdowns -- a 48-yarder against Tulsa by Clint Ingram, a 65-yarder by D.J. Wolfe vs. Kansas and a 63-yarder by Chijioke Onyenegecha at Nebraska.
- Oklahoma logged 39 quarterback sacks in '04. This team has 42. The '05 Sooners have an outside shot at the sacks best for the Stoops era. That number was set at 45 in 2003.
- Last season, 19 different Oklahoma players registered at least one tackle for loss. This season, that number stands at 21.

Corps Living Up to Standard at Linebacker U.

With four Butkus winners -- Brian Bosworth (1984 and 1985), Rocky Calmus (2001) and Teddy Lehman (2003) -- no school has won the honor more than OU. This year, Clint Ingram (SLB), Zach Latimer (MLB) and Rufus Alexander (WLB) are living up to the tradition. Ingram and Alexander were on the Watch List for this year's Butkus award:

Ingram, who missed the UCLA game with an injury, has three interceptions this season. Against TCU he returned a pick 23 yards and against Tulsa he went 48 yards for a touchdown.

- In his career, he has four interceptions, two fumbles caused, two fumbles recovered (vs. Texas last season, he caused and recovered a fumble on the same play) and six pass deflections in 18 starts. OU head coach Bob Stoops has called Clint Ingram "a ball magnet."
- His two sacks came vs. Kansas State and Texas.

Latimer made his first career start against TCU. The junior responded with 15 tackles, including 11 that were solo. Latimer entered the game with 12 career tackles.

- He got 12 stops against Texas and is the team's second-leading tackler with 77. Alexander is the team's top tackler with 93.
- He had seven tackles for loss in his career heading into the Tulsa game, then logged four vs. TU. He also got four against Oklahoma State and added three against Kansas. His total for the season now stands at 17, which is tied for the team lead with Dusty Dvoracek.
- He has eight pass break-ups, one interception, two fumbles forced and one fumble recovery.

Dvoracek Brilliant in Return

DT Dusty Dvoracek is back after being dismissed from the 2004 squad and is a team captain. In 2003, he was credited with 40 tackles, including seven sacks and 16 TFL. All three of those numbers were tops on an OU interior line that included Tommie Harris, the Lombardi Award winner and a first-round draft choice of the Chicago Bears. This year, he has 39 tackles, four sacks and 17 tackles for loss.

- No. 1 nationally among DTs with 17 tackles for loss. His career total of 44 ranks No. 6 at OU ahead of the likes of Tony Casillas, Lee Roy Selmon and Dan Cody.
- Four tackles at UCLA, three for loss. He logged a 10-yard sack despite the fact that the Bruin lineman was flagged for holding him on the play. He had three more TFL and another sack against Kansas. Four TFL, one sack and his first career interception (on any level) at Nebraska.
- An All-District 6 Academic selection and a candidate for Academic All-America.

STOOPS ERA DEFENSIVE

Defensive touchdowns by OU under Bob Stoops: **2005**

Chijioke Onyenegecha 63-yd. INT return vs. Neb.
D.J. Wolfe 65-yd. INT return vs. Kansas
Clint Ingram 48-yd. INT return vs. Tulsa

2004

Lance Mitchell 28-yd. fumble return vs. Kansas

2003

Eric Bassey 34-yd. INT vs. UCLA
Jonathan Jackson 21-yd. INT vs. Texas
Derrick Strait 17-yd. fum. ret. vs. Texas A&M
2002

Eric Bassey 45-yd. fumble return vs. Alabama Antonio Perkins 50-yd. INT vs. UTEP Michael Hawkins 45-yd. INT vs. UTEP Derrick Strait 75-yd. INT vs. Baylor

2001

Rocky Calmus 14-yd. fum. ret. vs. North Carolina
Derrick Strait 47-yd. INT vs. North Carolina
Cory Heinecke 69-yd. fum. ret. vs. Air Force
Roy Williams 18-yd. fum. ret. vs. Kansas St.
Teddy Lehman 2-yd. INT vs. Texas

2000

Roy Williams 35-yd. INT vs. UTEP
Rocky Calmus 41-yd. INT vs. Texas
Derrick Strait 32-yd. INT vs. Nebraska
Torrance Marshall 41-yd. INT vs. Texas A&M
J.T. Thatcher 85-yd. INT vs. Texas Tech

1999

Mike Woods 43-yd. INT vs. Oklahoma State

INTERCEPTIONS ON THE RUN

Interception return averages for Oklahoma during the Stoops era:

Year	Ret. Yards	Avg.
2005	220	18.3
2004	120	15.0
2003	312	14.1
2003	516	21.5
2002	198	9.4
2001	369	15.4
1999	187	10.3

DEFENSE NOTES

DOUBLE-DIGIT TACKLES

Player	Tackles	Opponent
Zach Latimer	15	TCU
Rufus Alexander	13	Nebraska
Zach Latimer	12	Texas
D.J. Wolfe	12	Tulsa
Darien Williams	11	Texas Tech
Rufus Alexander	11	Tulsa
Rufus Alexander	10	Kansas
Rufus Alexander	10	Texas
Rufus Alexander	10	TCU
Demarrio Pleasant	10	UCLA
Darien Williams	10	UCLA

STIFLED GROUND GAMES

OU's top 15 rushing defense performances (four from this season) during Bob Stoops' tenure:

Opponent	Rushing Yards	Season
Texas Tech	-7	2001
Texas	-7	2000
Colorado	-4	2004
Kansas State	1	2004
Washington Stat	e 4	2002
Kansas	11	2005
Texas Tech	12	2002
Oklahoma State	13	2005
Nebraska	16	2005
Iowa State	17	2002
Texas Tech	21	2000
Kansas State	22	2005
Texas A&M	22	2003
Baylor	26	2004
Texas	27	2001

RUSHING 'D' UNDER STOOPS

A look at Oklahoma's rushing defense during the Stoops era:

Year	Yards Allowed	NCAA Rank
2005	91.2	5
2004	94.6	6
2003	113.2	20
2003	107.9	14
2002	89.9	7
2001	108.2	23
1999	125.2	37

Sure Trivia Winner

Who is Oklahoma's leader in sacks? It's DE Calvin Thibodeaux with nine. The senior entered the season with a career total of two.

- OU is minus half of its anticipated two-deep at DE for the season. Larry Birdine was lost during the August drills with a torn left biceps. John Williams suffered a torn left ACL in the season opener vs. TCU.
- Thibodeaux made up half of book end defensive ends who played well. The other starter, C.J. Ah You, was the consensus Big 12 Defensive Newcomer of the Year. He finished with five sacks. He also had one on a two-point conversion attempt against Baylor, although that one does not count on his total since it came on a PAT.

Freshman Rarity Happened Just Once Before

Two true freshmen started at the safety spots in two games this season -- SS Reggie Smith and FS Nic Harris. The only other time two true freshmen started in the Oklahoma secondary was the 1981 Sun Bowl. S Keith Stanberry got his only start of the year and CB Elbert Watts got his seventh.

Defending the Rush

Oklahoma ranks No. 5 in the nation in rushing defense, and if the Sooners can hold that spot, it will be their best finish under Bob Stoops (see table at left).

- This season may be the second in a row in which the Sooners limited their opponents to less than 100 yards per game for the season. The last time OU was under 100 for rushing defense in back-to-back seasons was 1985, 1986.
- Oklahoma held eight of its 11 opponents under 100 yards. Six had less than 65, four less than 30 and three less than 20.
- The opponents are averaging 2.8 yards per carry. The only Stoops-coached OU team that limited foes to a lower number was the 2002 team, which gave up just 2.3.

Total Defense Among Top 20 Again

Oklahoma ranks No. 16 in total defense this season. That has been somewhat standard for the Sooners under Bob Stoops ... No. 16 in 1999, No. 8 in 2000, No. 4 in 2001, No. 10 in 2002, No. 3 in 2003, No. 13 in 2004.

Rank	Team	TD	Avg. Yds/G	W-L
1.	Virginia Tech	16	239.67	10-2
2.	Alabama	14	248.36	9-2
3.	Miami (Fla.)	15	252.09	9-2
4.	Ohio St.	18	275.27	9-2
5.	LSU	21	276.33	10-2
6.	Texas	20	280.33	12-0
7.	Florida	27	289.82	8-3
8.	West Virginia	21	293.45	10-1
9.	Auburn	17	294.09	9-2
10.	Georgia Tech	23	296.36	7-4
11.	Georgia	22	297.75	10-2
12.	Tennessee	21	298.18	5-6
13.	Connecticut	28	298.27	5-6
14.	North Carolina St.	25	299.00	6-5
15.	Florida St.	31	302.42	8-4
16.	Oklahoma	32	304.82	7-4
17.	Penn St.	21	306.55	10-1
18.	Boston College	18	307.27	8-3
19.	Kansas	32	308.64	6-5
20.	South Fla.	26	313.00	6-5

SPECIAL TEAMS NOTES

Special Teams Stuff

A look at special teams notes from Bob Stoops' era as OU's head coach:

- There have been 22 special teams TDs, including 15 in the last 47 regular season games. Those 15 came via five different kinds of plays -- nine punt returns, two faked field goals, a blocked punt, a kickoff return and a faked punt. The special teams also own one safety.
- OU has returned five kickoffs and 13 punts for touchdowns.
- The Sooners have blocked 18 kicks.
- Against TCU, Jason Carter tackled the punter. The Sooners then scored a FG.
- Against Kansas State, Jacob Gutierrez tipped a punt that traveled eight yards.
- Against Texas, OU faked a punt with J.D. Runnels rushing to gain a first down.
- Against Kansas, the Sooners faked an extra point with H Cody Freeby completing a pitch pass to Russell Dennison for a first down.
- At Nebraska, OU faked a field goal with H Cody Freeby pitching to K Garrett Hartley for a six-yard, first-down gain. A 17-yard TD rush followed on the next play.

Many Happy Returns

OU special teams under Bob Stoops:

- Kickoff Returns -- 37 returns of 25 yards or more with five touchdowns.
- Punt Returns -- 39 returns of 15 or more yards with 13 touchdowns.
- Interceptions -- 52 returns of 10 or more yards with 14 touchdowns.
- Fumbles -- Three returns of 15 or more yards with three touchdowns.

Sooners Get a Freeby

Sophomore Cody Freeby is in his first season at Oklahoma's punter. He ranks No. 15 nationally with an average of 43.1. OU is No. 11 in net punting at 37.8.

- The left-footer also is the holder for Garrett Hartley's placements.
- In his first game, Freeby averaged 38.3 yards on eight punts with three downed inside the 20 and no touchbacks. Only one was returned -- 10 yards.
- Tulsa: Averaged 50.0 yards on five kicks, his 70-yarder was the first by a Sooner since Jeff Ferguson got off a 71-yarder at Air Force in 2001.
- UCLA: Averaged 45.6 yards on five punts and allowed the then-nation's leading returner, Maurice Drew, just one attempt for five yards.
- Kansas State: Only two of his six boots were returned for a total of two yards.
- Texas: Scooped bad snap and kicked a 55-yarder. Added another 50-yarder.
- Baylor: 41.7 yards on six punts. One downed at the three, one at the one.
- Texas A&M: Averaged 54.8 yards on four punts for the third-best day in school history. None of the kicks was returned and one was downed at the A&M four.
- Texas Tech: Averaged 48.4 yards and uncorked a 73-yarder, the longest of his career. It matched the longest of the Stoops era.

Sooners Have Hart-ley

Garrett Hartley has been especially impressive with his kickoffs:

- Hartley has 55 full kickoffs (including squibs) with 25 touchbacks. He had five touchbacks vs. KSU, three more against Texas (on four kicks) and Texas A&M.
- His 52-yard FG vs. Texas was the longest by a Sooner against the Longhorns and a career-best for Hartley. He made 50-yarders against Nebraska and TCU.
- He made all three field goal attempts against Baylor, including a 39-yarder at the end of the first OT to force the decisive second extra period when OU got the win.

Rice Trumps all the Streaks

Jacob Rice, the long-snapper and a former standout TE/DE at Norman High, has been a starter in all 51 career games.

STOOPS ERA SPECIALITIES

A look at the special teams touchdowns and other notable special teams plays under Stoops:

2005

- Faked FG vs. Nebraska with H Cody Freeby pitching to K Garrett Hartley for a six-yard rush (first down).
- Faked FG vs. Kansas with H Cody Freeby passing to Russell Dennison for four yards (first down).
- Faked punt vs. Texas with J.D. Runnels running six yards (first down).

2004

- Mark Clayton 50-yard PR vs. Oklahoma State (TD)
- Antonio Perkins 51-yard PR vs. Houston (TD)

2003

- Trey DiCarlo recovered his own onside kick in the second quarter at Colorado.
- · Antonio Perkins 69-yard PR vs. Missouri (TD)
- Mark Bradley 100-yard KOR vs. lowa State (TD)
- Antonio Perkins three PR for TD (74, 84, 65) vs. UCLA
- Faked PAT vs. Fresno State with Matt McCoy rushing, (2 pt.)
- Blake Ferguson 22-yard pass to Michael Thompson vs. Alabama, 2003 (first down, eventual TD)

2002

- Antonio Perkins 51-yard PR vs. Washington St. (TD)
- Will Peoples recovered blocked punt vs. Texas Tech (TD)
- Terrance Simms recovered blocked punt vs. lowa St. (TD)
- Chris Chester 14-yard pass from holder Matt Mc-Coy vs. Missouri on a faked field goal (TD)
- Antonio Perkins 82-yard PR vs. UTEP (TD)
- Antonio Perkins 91-yard PR vs. Tulsa (TD)

2001

- K Tim Duncan 10-yard run vs. Texas A&M on a faked FG (TD)
- Hunter Wall 33-yard pass from Antwone Savage vs. Kansas State on a faked punt (TD)
- Antwone Savage 88-yard KOR vs. North Carolina (TD)

2000

- J.T. Thatcher 60-yard PR vs. Baylor (TD)
- J.T. Thatcher 66-yard PR vs. Arkansas St. (TD)

1999

- Brandon Daniels 89-yard KOR at Notre Dame (TD)
- K Tim Duncan 4-yard pass from Patrick Fletcher vs. Texas on a faked FG (TD)
- Seth Littrell 41-yard run on a faked punt vs. Texas A&M (first down, eventual field goal)
- Jarrail Jackson 70-yard PR vs. Missouri (TD)
- J.T. Thatcher 81-yard punt return vs. Okla. St. (TD)

BOWL GAME NOTES

BOWL VICTORIES*

Alabama	29
Southern California	28
Tennessee	24
OKLAHOMA	23
Penn State	23
Georgia	22
Nebraska	21
Texas	21
Mississippi	20

BOWL APPEARANCES*

Alabama	52
Tennessee	45
Texas	44
Southern California	43
Nebraska	42
Georgia	40
OKLAHOMA	38
Penn State	37
Louisiana State	36
Michigan	36
Ohio State	36

OKLAHOMA BOWL SUMMARY*

Orange Bowl	12-6
Sugar Bowl	4-2
Sun Bowl	2-0
Cotton Bowl	1-0
Rose Bowl	1-0
Fiesta Bowl	1-1
Gator Bowl	1-1
Astro-Bluebonnet Bowl	0-1-1
Citrus Bowl	0-1
Copper Bowl	0-1
Independence Bowl	0-1

OKLAHOMA COACHES IN

*Statistics do not include 2005 season.

Coach	I-A Seasons	Played	Coached
Bob Stoops	23	2	17
Brent Venables	12	-	12
Bobby Jack Wrig	ght 16	-	11
Cale Gundy	11	2	7
Kevin Wilson	14	4	6
Kevin Sumlin	15	1	6
Darrell Wyatt	10	-	3
Jackie Shipp	7	3	6
Chris Wilson	7	3	3
Totals	115	15	71

Notes on OU in Bowl Play and this Matchup

- Oklahoma is playing in its 39th bowl game. That total ranks No. 7 nationally.
- With 23 bowl victories, OU ranks No. 3 nationally. The Sooners' bowl record is 23-14-1 (.618).
- Oklahoma is playing in its seventh consecutive bowl game, which is only one off the school record of eight straight from 1975-82.
- This marks Oklahoma's first appearance in the Pacific Life Holiday Bowl, the 12th different bowl game to host the Sooners. During the Bob Stoops era, OU also made its first trips to the Independence, Cotton and Rose Bowls.
- For just the second time in its history, Oklahoma is playing a bowl game in the state of California. The other such instance took place in the 2003 Rose Bowl when the Sooners downed Washington State, 34-14, in Pasadena, Calif.
- OU head coach Bob Stoops is coaching in the Holiday Bowl for the fourth time. He was in the game as an assistant coach at lowa in 1986 and 1987 and with Kansas State in 1995. Stoops' teams won all three of those games. Iowa defeated San Diego State in 1986 (39-38) and Wyoming in 1987 (20-19). Kansas State prevailed over Colorado State in 1995 (54-21).
- Oklahoma assistant coach Brent Venables also has coached in the Holiday Bowl during Kansas State's appearance in 1995.
- Oklahoma is playing in California for the 15th time. The Sooners are 6-7-1 in California, including this season's 41-24 loss at UCLA on Sept. 17.
- There is one native Californian on the OU roster -- OL Chris Chester (Tustin).
- The Sooners have played only one previous game in San Diego. That came in 1996 when San Diego State turned back OU, 51-31.
- Oklahoma is 20-14-1 against teams currently holding membership in the Pacific 10 Conference.
 Only four of those games took place in bowl action -- the 1983 Fiesta Bowl vs. Arizona State, the 1985 Orange Bowl vs. Washington, the 2003 Rose Bowl vs. Washington State and the 2005 Orange Bowl vs. USC. The Sooners went 1-3 in those games with the lone victory coming in the Rose Bowl.
- Oklahoma recruiting coordinator and running backs coach Cale Gundy and Oregon secondary coach John Neal coached together at Alabama-Birmingham. Gundy was there from 1995-98 as quarterbacks and then running backs coach. Neal was there from 1995-2002 as secondary and recruiting coordinator and then defensive coordinator.
- There are no Oregonians on the Oklahoma roster nor are there any Oklahomans on Oregon's roster. In fact, the only Oregon native ever to play at OU was Ivan Preston, a wingback from Milwaukie, Oregon's Mount Union High School. He was on the Sooners' 1944 squad.

2005 HONORS

C.J. Ah You, Defensive End

- Big 12 Defensive NOY, Big 12 Coaches
- Big 12 Defensive NOY, Associated Press
- All-Big 12 honorable mention, Big 12 Coaches
- All-Big 12 honorable mention, Associated Press
- · All-Big 12 second team, Oklahoma City Oklahoman
- Big 12 Defensive NOY, Fort Worth Star-Telegram
- Big 12 Defensive NOY, Waco Tribune-Herald

Rufus Alexander, Linebacker

- All-Big 12 first team, Associated Press
- · All-Big 12 first team, Big 12 Coaches
- All-Big 12 first team, Austin American-Statesman
- All-Big 12 first team, Dallas Morning News
- All-Big 12 first team, ESPN.com
- · All-Big 12 first team, Fort Worth Star-Telegram
- · All-Big 12 first team, Kansas City Star
- · All-Big 12 first team, Oklahoma City Oklahoman
- · All-Big 12 first team, San Antonio Express News
- · All-Big 12 first team, Waco Tribune-Herald

Rhett Bomar, Quarterback

- · All-Big 12 honorable mention, Big 12 Coaches
- Freshman All-America third team, The Sporting News
- All-Big 12 freshman first team, The Sporting News
- All-Big 12 Academic first team

Kelvin Chaisson, Offensive Guard

• All-Big 12 honorable mention, Associated Press

Dan Dixon, Defensive Back

· All-Big 12 Academic second team

Dusty Dvoracek, Defensive Tackle

- · All-Big 12 first team, Associated Press
- · All-Big 12 first team, Big 12 Coaches
- All-Big 12 first team, Austin American-Statesman
- All-Big 12 first team, Dallas Morning News
- · All-Big 12 first team, ESPN.com
- · All-Big 12 first team, Fort Worth Star-Telegram
- · All-Big 12 first team, Kansas City Star
- · All-Big 12 first team, Oklahoma City Oklahoman
- · All-Big 12 first team, San Antonio Express News
- · All-Big 12 first team, Waco Tribune-Herald
- · ESPN The Magazine All-District VI Academic
- · All-Big 12 Academic first team

Joe Jon Finley, Tight End

· All-Big 12 Academic second team

Clint Ingram, Linebacker

- All-Big 12 second team, Big 12 Coaches
- · All-Big 12 honorable mention, Associated Press
- · All-Big 12 second team, Austin American-Statesman
- · All-Big 12 second team, Fort Worth Star-Telegram
- · All-Big 12 second team, Oklahoma City Oklahoman
- · All-Big 12 second team, Waco Tribune-Herald

Davin Joseph, Offensive Tackle

- · All-Big 12 first team, Associated Press
- · All-Big 12 first team, Big 12 Coaches
- · All-Big 12 first team, Austin American-Statesman
- · All-Big 12 first team, Dallas Morning News
- · All-Big 12 first team, ESPN.com
- All-Big 12 first team, Fort Worth Star-Telegram
- · All-Big 12 first team, Kansas City Star
- All-Big 12 first team, San Antonio Express News
- · All-Big 12 second team, Oklahoma City Oklahoman
- All-Big 12 second team, Waco Tribune-Herald

Malcolm Kelly, Receiver

- · All-Big 12 honorable mention, Big 12 Coaches
- Freshman All-America honorable mention, The Sporting News
- All-Big 12 Freshman first team, The Sporting News

2005 HONORS

Zach Latimer, Linebacker

· All-Big 12 honorable mention, Associated Press

Chijioke Onyenegecha, Cornerback

· All-Big 12 second team, Big 12 Coaches

Carl Pendleton, Defensive Tackle

· All-Big 12 Academic first team

Adrian Peterson, Running Back

- · All-Big 12 first team, Associated Press
- · All-Big 12 first team, Big 12 Coaches
- All-Big 12 first team, Austin American-Statesman
- All-Big 12 first team, Dallas Morning News
- · All-Big 12 first team, ESPN.com
- All-Big 12 first team, Fort Worth Star-Telegram
- · All-Big 12 first team, Kansas City Star
- All-Big 12 first team, Oklahoma City Oklahoman
- · All-Big 12 first team, San Antonio Express News
- · All-Big 12 first team, Waco Tribune-Herald

J.D. Quinn, Offensive Guard

- · All-Big 12 Freshman first team, The Sporting News
- Freshman All-America honorable mention, The Sporting News

J.D. Runnels, Fullback

- · All-Big 12 first team, Big 12 Coaches
- Don Key Award (OU award for dedication, leadership)

Reggie Smith, Safety

- Freshman All-America first team, The Sporting News
- · All-Big 12 Freshman first team (DB/RS), The Sporting News

Calvin Thibodeaux, Defensive End

- · All-Big 12 second team, Big 12 Coaches
- · All-Big 12 second team, Dallas Morning News
- All-Big 12 second team, Fort Worth Star-Telegram
- All-Big 12 second team, San Antonio Express News
- All-Big 12 honorable mention, Associated Press

Marcus Walker, Cornerback

· All-Big 12 Academic second team

Travis Wilson, Receiver

· All-Big 12 second team, Big 12 Coaches

D.J. Wolfe, Cornerback

• All-Big 12 honorable mention, Big 12 Coaches



RECORDS UPDATE

Career Rushing Yards

8.	ADRIAN PETERSON	2,949	2004-
7.	Greg Pruitt	3,122	1970-72
6.	Stanley Wilson	3,198	1979-82
5.	De'Mond Parker	3,403	1996-98
1.	Billy Sims	4,118	1975-79

Career All-Purpose Yards

19.	ADRIAN PETERSON	3,003	2004-
18.	James Allen	3,106	1993-96
17.	Tommy McDonald	3,108	1954-56
16.	Antwone Savage	3,188	1999-2002
15.	Jack Mitchell	3,241	1946-48

Career Rushing Attempts

11.	ADRIAN PETERSON	536	2004-
10.	Jamelle Holieway	539	1985-88
9.	Jack Mildren	541	1969-71
8.	Lydell Carr	563	1984-87
8.	James Allen	563	1993-96
6.	Stanley Wilson	567	1979-82

Career 100-Yard Rushing Games

1.	Steve Owens	23	1967-69
3.	Joe Washington	19	1972-75
4.	ADRIAN PETERSON	17	2004-
5.	Quentin Griffin	16	1999-02
5.	De'Mond Parker	16	1996-98

Career 200-Yard Rushing Games

1.	Billy Sims	7	1975-79
2.	De'Mond Parker	5	1996-98
3.	ADRIAN PETERSON	4	2004-
3.	Quentin Griffin	4	1999-02
3.	Mike Gaddis	4	1988-91

Career Receptions

8.	TRAVIS WILSON	105	2002-
7.	Corey Warren	106	1990-93
6.	Eddie Hinton	123	1966-68
1.	Mark Clayton	221	2001-04

Career Receiving Yards

11.	TRAVIS WILSON	1,315	2002-
10.	Quentin Griffin	1,337	1999-02
1.	Mark Clayton	3,241	2001-04



Career Touchdown Receptions

	TRAVIS WILSON	17	2002-05
1.	Mark Clayton	31	2001-04

Career Rushing Touchdowns

1.	Steve Owens	57	1967-69
5.	Greg Pruitt	38	1970-72
6.	KEJUAN JONES	35	2002-
6.	J.C. Watts	35	1976-80

Career Tackles for Loss

1.	Rocky Calmus, LB	59	1998-01
2.	Kelly Gregg, DL	53	1995-98
3.	Teddy Lehman, LB	48.5	2000-03
4.	Cedric Jones, DL	48.5	1992-95
5.	Jimbo Elrod, DL	44	1973-75
6.	DUSTY DVORACEK, DL	43	2001-
7.	Dan Cody, DL	41	2000-04
8.	Tony Casillas, DL	40	1982-85
8.	Lee Roy Selmon, DL	40	1972-75
	T	4 000	

Season Tackles for Loss

RECORDS UPDATE

6.	Jimmy Wilkerson	20	2001
6.	Jimbo Elrod	20	1975
8.	Teddy Lehman	19	2003
8.	Lance Mitchell	19	2003
8.	Torrance Marshall	19	1999
11.	Lee Roy Selmon	18	1974
12.	Tommie Harris	17.5	2001
13.	RUFUS ALEXANDER	17	2005
13.	DUSTY DVORACEK	17	2005
13.	Seven other players tied with	17	

Season Rushing Yards

De'Mond Parker	1,143	1997
Stanley Wilson	1,095	1981
De'Mond Parker	1,076	1998
Billy Vessels	1,072	1952
Joe Wylie	1,052	1970
Spencer Tillman	1,047	1983
ADRIAN PETERSON	1,024	2005
Greg Pruitt	1,024	1972
	Stanley Wilson De'Mond Parker Billy Vessels Joe Wylie Spencer Tillman ADRIAN PETERSON	Stanley Wilson 1,095 De'Mond Parker 1,076 Billy Vessels 1,072 Joe Wylie 1,052 Spencer Tillman 1,047 ADRIAN PETERSON 1,024

Season Sacks

8.	Four players tied with	10	
12.	CALVIN THIBODEAUX	9	2005
12.	Four other players tied with	9	

Season Tackles for Loss/Linebacker

1.	Teddy Lehman	19	2003	
		SODA	ERS	

1.	Lance Mitchell	19	2002
1.	Torrance Marshall	19	1999
4.	RUFUS ALEXANDER	17	2005
4.	Five others tied with	17	

Season Tackles for Loss/Lineman

5.	Jimmy Wilkerson	20	2001
5.	Jimbo Elrod	20	1975
7.	Lee Roy Selmon	18	1974
8.	Tommie Harris	17.5	2001
9.	DUSTY DVORACEK	17	2005
9.	Dan Cody	17	2003 and 2004

Season Punting Yards

1.	Jack Jacobs	47.84	1940
2.	Jeff Ferguson	43.52	2000
3.	Jeff Ferguson	42.98	2001
4.	Michael Keeling	42.79	1982
5.	CODY FREEBY	42.78	2005

Season Interceptions/Linebacker

1.	Five players tied with	5	
6.	CLINT INGRAM	4	2005
6.	Five other players tied wtih	4	

DUSTY DVORACEK

OKLAHOMA ROSTERS

Numerical Roster

Alphabetical Roster

No.	Player	Pos.
1	Smith, Reggie	
2	Kelly, Malcolm	
3	Jackson, Brian	
3	Rankins, Jejuan	
4	Wilson, Travis	
5	Harris, Nic	
5	Robinson, David	
6	Carter, Jason	
6	Johnson, Manuel	
7	Bomar, Rhett	
8	Reynolds, Ryan	
8	Blankenship, Lee	
9	Iglesias, Juaquin	
9	Clayton, Keenan	
10	Hartley, Garrett	
11	Holmes, Lendy	
12	Thompson, Paul	
13		
14	Bassey, Eric	
15	Bowers, Brett	
	Hardison, Jermaine	
16	McEachern, Hays	
16	Baker, Lewis	
17	Freeby, Cody	
17	Huggins, Eric.	
19	Chaney, Quentin	
20	Jones, Kejuan	
21	Gutierrez, Jacob	
22	Onyenegecha, Chijioke	
23	Patrick, Allen	
24	Walker, Marcus	
25	Wolfe, D.J	
26	Harris, R.J.	
27	Bothun, Garrett	
28	Peterson, Adrian	
29	Poteat, Jowahn	
29	Snell, Jermaine	
30	Dixon, Dan	
30	Robinson, Lamont	
34	Clapp, Matt	
34	Weyand, Ben	
35	Hickson, Donta	RB
36	Dennison, Russell	
38	Runnels, J.D	
39	Knall, Mike	
40	Lofton, Curtis	
40	Zaslaw, Dane	
41	Williams, Darien	
42	Alexander, Rufus	LB
44	Ingram, Clint	LB
45	Greene, Jordan	TE
46	Latimer, Zach	
47	Jordan, Jonathan	
49	Pleasant, lan	
50	Cooper, Jon	
51	Pleasant, Demarrio	
52	Bush, Chris	OL
53	Petersen, Kyle	LB
58	Thibodeaux, Calvin	DE

No.	Player (Letters)	Pos.	Ht	Wt	Yr	Hometown (Last School)
99	Ah You, C.J.	DE	6-4	265	Jr.	Highland, Utah (Snow College)
42	Alexander, Rufus*	LB	6-1	231	Jr.	Baton Rouge, La. (Christian Life)
86	Anderson, Matt	K	6-0	170	Fr.	Edmond, Okla. (Edmond North)
93	Ayodele, Remi*	DT	6-2	300	Sr.	Grand Prairie, Texas (NE Oklahoma A&M)
16	Baker, Lewis**	DB	6-3	203	So.	Carrollton, Texas (Hebron)
65	Barresi, Ben	OL	6-5	296	Fr.	Edmond, Okla. (North)
13 97	Bassey, Eric***	DB	6-1 6-2	200	Sr. RFr.	Garland, Texas (North Garland)
92	Bennett, Cory	DT	6-4	275 258	Jr.	San Antonio, Texas (Roosevelt)
92 78	Birdine, Larry**	DE	6-3	292	Fr.	Lawton, Okla. (Eisenhower)
8	Blackard, Billy Blankenship, Lee	DL QB	6-3 6-1	190	Fr.	Claremore, Okla. (Claremore) Spiro, Okla. (Spiro)
7	Bomar, Rhett	QB	6-2	215	RFr.	
27	Bothun, Garrett	WR	5-11	185	So.	Grand Prairie, Texas (Grand Prairie) Rowlett, Texas (Rowlett)
14	Bowers, Brett	S	5-11	194	RFr.	Jacksonville, Fla. (Trinity Christian)
76	Braxton, Branndon	OL	6-6	318	Fr.	Youngstown, Ohio (Ursuline)
52	Bush, Chris***	OL	6-3	305	Sr.	Channelview, Texas (Channelview)
6	Carter, Jason**	DB	5-10	192	Jr.	Tulsa, Okla. (Jenks)
70	Chaisson, Kelvin***	OL	6-4	304	Sr.	Beaumont, Texas (Ozen)
19	Chaney, Quentin	WR	6-6	200	RFr.	Tulsa, Okla. (Booker T. Washington)
64	Chester, Chris***	OL	6-4	295	Sr.	Tustin, Calif. (Tustin)
82	Chilcoat, Justen	WR	6-1	190	RFr.	Midwest City, Okla. (Midwest City)
34	Clapp, Matt	FB	6-2	242	Fr.	Phoenix, Ariz. (Paradise Valley)
9	Clayton, Keenan	DB	6-2	210	Fr.	Sulphur Springs, Texas (Sulphur Springs)
90	Coleman, Steven	DT	6-4	291	So.	Dallas, Texas (Skyline)
50	Cooper, Jon	OL	6-2	278	Fr.	Fort Collins, Colo. (Fort Collins)
87	Cummings, Aaron	TE	6-4	236	Fr.	Marlow, Okla. (Bray-Doyle)
95	Davis, Alan	DE	6-2	242	RFr.	Colleyville, Texas (Heritage)
36	Dennison, Russell***	LB	6-3	236	Sr.	Weatherford, Okla. (Weatherford)
30	Dixon, Dan	DB	6-0	186	Jr.	Tulsa, Okla. (Cornell University)
91	Dotson, Alonzo	DE	6-3	239	So.	Alief, Texas (Hastings)
94	Dvoracek, Dusty***	DL	6-3	298	Sr.	Lake Dallas, Texas (Lake Dallas)
83	Eldridge, Brody	DE	6-5	248	Fr.	La Cygne, Kan. (Prairie View)
84	English, Auston	DE	6-2	248	Fr.	Canadian, Texas (Canadian)
80	English, Russell	WR	5-10	170	RFr.	Dallas, Texas (Highland Park)
85	Finley, Joe Jon*	TE	6-6	244	So.	Arlington, Texas (Arlington)
17	Freeby, Cody*	Р	6-2	221	So.	Ft. Worth, Texas (Ft. Worth Christian)
96	Granger, DeMarcus	DT	6-3	305	Fr.	Dallas, Texas (Kimball)
45	Greene, Jordan	TE	6-3	240	So.	Colleyville, Texas (Heritage)
67	Gresham, Clint	DS	6-3	225	Fr.	Corpus Christi, Texas (Carroll)
21	Gutierrez, Jacob*	RB	5-6	186	So.	San Antonio, Texas (Madison)
15	Hardison, Jermaine	WR	6-3	201	So.	Midwest City, Okla. (Midwest City)
5	Harris, Nic	DB	6-3	218	Fr.	Alexandria, La. (Alexandria)
26	Harris, R.J.	DB	5-7	188	So.	Arlington, Texas (Arlington)
10	Hartley, Garrett*	K	5-9	182	So.	Southlake, Texas (Southlake Carroll)
35	Hickson, Donta**	RB	5-10	199	Sr.	McKinney, Texas (McKinney)
11	Holmes, Lendy	WR	6-2	191	RFr.	Dallas, Texas (South Oak Cliff)
17	Huggins, Eric	WR	6-4	190	Fr.	Conway, S.C. (Conway)
9	Iglesias, Juaquin	WR	6-2	190	Fr.	Killeen, Texas (Killeen)
44	Ingram, Clint***	LB	6-1	236	Sr.	Hallsville, Texas (Hallsville)
3	Jackson, Brian	DB	6-2	194	Fr.	De Soto, Texas (De Soto)
6	Johnson, Manuel	WR	6-0	170	Fr.	Gilmer, Texas (Gilmer)
20	Jones, Kejuan***	RB	5-9	189	Sr.	Tulsa, Okla. (Jenks)
47 77	Jordan, Jonathan	LB	6-0	230	Jr.	Oklahoma City, Okla. (Central Oklahoma)
77	Joseph, Davin***	OL	6-3	312	Sr.	Hallandale, Fla. (Hallandale)
2	Kelly, Malcolm	WR	6-4	204	Fr.	Longview, Texas (Longview)
39 46	Knall, Mike	Р	5-10	175	So.	Chaparral, Ariz. (Scottsdale CC)
46 40	Latimer, Zach** Lofton, Curtis	LB LB	6-2 6-2	220 238	Jr. Fr.	Denver, Colo. (Gateway) Kingfisher, Okla. (Kingfisher)
-TU	Lonion, Outlis	LD	0-2	200	1 1.	minghandi, Okia. (Minghaller)

OKLAHOMA ROSTERS

Alphabetical Roster

No.	Player (Letters)	Pos.	Ht	Wt	Yr	Hometown (Last School)
16	McEachern, Hays	QB	6-1	190	RFr.	Austin, Texas (Austin)
79	Messner, Chris**	OL	6-6	280	Jr.	Frederick, Okla. (Frederick)
89	Moore, Cordero	DT	6-3	320	Fr.	Mesquite, Texas (Horn)
89	Moses, James***	TE	6-3	237	Sr.	Houston, Texas (North Shore)
82	Nixon, Laenar	DE	6-3	223	Jr.	Miami, Fla. (Carol City)
22	Onyenegecha, Chijioke*	DB	6-1	202	Sr.	Richmond, Calif. (CC of San Francisco)
23	Patrick, Allen	RB	6-0	200	So.	Conway, S.C. (Independence CC)
68	Pendleton, Carl*	DT	6-5	277	So.	Sapulpa, Okla. (Sapulpa)
53	Petersen, Kyle	LB	6-2	210	RFr.	Plano, Texas (Plano West)
28	Peterson, Adrian*	RB	6-2	218	So.	Palestine, Texas (Palestine)
51	Pleasant, Demarrio*	LB	6-2	235	So.	Lewisville, Texas (Lewisville)
49	Pleasant, Ian	LB	5-11	205	Jr.	Alexandria, Va. (West Hills CC)
29	Poteat, Jowahn***	DB	5-11	196	Sr.	Ardmore, Okla. (Ardmore)
63	Quinn, J.D.	OL	6-3	305	RFr.	Garland, Texas (Garland)
3	Rankins, Jejuan***	WR	5-11	182	Sr.	Windsor, N.C. (Bertie)
59	Rayl, Brett*	OL	6-5	310	Sr.	Lewisville, Texas (Lewisville)
8	Reynolds, Ryan	LB	6-2	230	Fr.	Las Vegas, Nev. (Bishop Gorman)
68	Rice, Jacob***	DS	6-2	228	Sr.	Norman, Okla. (Norman)
88	Roberts, Willie**	TE	6-7	252	Sr.	Miami, Fla. (Northeastern A&M CC)
5	Robinson, David	WR	5-6	138	So.	DeSoto, Texas (Kimball)
72	Robinson, George	OL	6-5	360	Fr.	Atlanta, Ga. (Washington)
30	Robinson, Lamont	LB	6-1	220	Fr.	Salem, N.J. (Salem)
60	Rothenberg, Aaron	OL	6-4	290	So.	Madill, Okla. (Madill)
38	Runnels, J.D.***	FB	6-0	237	Sr.	Midwest City, Okla. (Carl Albert)
71	Schacht, Cameron	OL	6-4	270	RFr.	Coppell, Texas (Coppell)
74	Simmons, Brian	DT	6-5	290	Fr.	Raleigh, N.C. (Hargrave Academy)
1	Smith, Reggie	DB	6-1	190	Fr.	Edmond, Okla. (Sante Fe)
29	Snell, Jermaine	RB	5-8	178	So.	Oklahoma City, Okla. (Capital Hill)
81	Strong, Fred	WR	6-3	188	RFr.	Austin, Texas (Stephen F. Austin)
58	Thibodeaux, Calvin**	DE	6-1	251	Jr.	Houston, Texas (Westbury)
12		QB/WF	R 6-4	210	Jr.	Leander, Texas (Leander)
24	Walker, Marcus*	DB	5-10	197	So.	Waco, Texas (Waco)
34	Weyand, Ben	TE	6-3	210	RFr.	Frisco, Texas (Frisco)
66	White, Jesse	OL	6-1	297	Fr.	Denver, Colo. (Mullen)
41	Williams, Darien*	S	5-10	197	So.	Mesquite, Texas (N Mesquite)
98	Williams, John	DE	6-5	252	So.	Houston, Texas (Lamar)
4	Wilson, Travis***	WR	6-3	213	Sr.	Carrollton, Texas (Creekview)
25	Wolfe, D.J.*	DB	5-11	196	So.	Lawton, Okla. (Eisenhower)
40	Zaslaw, Dane	RB	6-0	242	So.	Edmond, Okla. (Memorial)
			- 0			

Numerical Roster

No.	Player	Pos.
59	Rayl, Brett	OL
60	Rothenberg, Aaron	OL
63	Quinn, J.D	OL
64	Chester, Chris	OL
65	Barresi, Ben	
66	White, Jesse	OL
67	Gresham, Clint	DS
68	Pendleton, Carl	DT
68	Rice, Jacob	DS
70	Chaisson, Kelvin	
71	Schacht, Cameron	OL
72	Robinson, George	OL
74	Simmons, Brian	DT
76	Braxton, Branndon	OL
77	Joseph, Davin	OL
78	Blackard, Billy	
79	Messner, Chris	
80	English, Russell	
81	Strong, Fred	
82	Chilcoat, Justen	
82	Nixon, Laenar	DE
83	Eldridge, Brody	DE
84	English, Auston	DE
85	Finley, Joe Jon	TE
86	Anderson, Matt	K
87	Cummings, Aaron	TE
88	Roberts, Willie	TE
89	Moore, Cordero	DT
89	Moses, James	TE
90	Coleman, Steven	DT
91	Dotson, Alonzo	DE
92	Birdine, Larry	DE
93	Ayodele, Remi	DT
94	Dvoracek, Dusty	DL
95	Davis, Alan	DE
96	Granger, DeMarcus	
97	Bennett, Cory	
98	Williams, John	DE
99	Ah You C.I	DF

Pronunciation Guide

C.J. Ah You	I-yo
Remi Ayodele	e AA-oh-de
Ben Barresi E	3UH-ree-se
Eric Bassey rhyme	s with sass
Kelvin Chaisson	. shuh-sho
Donta Hickson	DON-tag
Kejuan Jones	. KEE-wah
Laenar Nixon	LUH-na

Demarrio Pleasant
Jowahn Poteat JUH-wahn
Jejuan RankinsJUH-wahn
Brett Rayl
Cameron SchachtSHOT
Calvin Thibodeaux

DEPTH CHART

Offer	nse				Defe	nse
WR	9 Juaquin Iglesias 6 Manuel Johnson	6-1 6-0	190 170	Fr. Fr.	DE	58 Calvin Thibodeaux** 6-1 251 Jr. 95 Alan Davis 6-2 242 RFr.
LT	77 Davin Joseph*** 72 George Robinson	6-3 6-5	312 360	Sr. Fr.	DT	68 Carl Pendleton* 6-5 277 So. 93 Remi Ayodele* 6-2 300 Sr.
LG	70 Kelvin Chaisson*** 77 Davin Joseph***	6-4 6-3	304 312	Sr. Sr.	DT	94 Dusty Dvoracek*** 6-3 298 Sr. 97 Cory Bennett 6-2 275 RFr.
С	52 Chris Bush*** 63 J.D. Quinn	6-3 6-3	305 305	Sr. RFr.	DE	99 C.J. Ah You 6-4 265 Jr. 95 Alan Davis 6-2 242 RFr.
RG	64 Chris Chester*** 52 Chris Bush ***	6-4 6-3	295 305	Sr. Sr.	SLB	44 Clint Ingram*** 6-1 236 Sr. 51 Demarrio Pleasant* 6-2 235 So.
RT	79 Chris Messner** 76 Branndon Braxton	6-6 6-6	280 318	Jr. Fr.	MLB	46 Zach Latimer** 6-2 220 Jr. 40 Curtis Lofton 6-0 238 Fr.
TE	89 James Moses*** 85 Joe Jon Finley*	6-3 6-6	237 244	Sr. So.	WLB	42 Rufus Alexander* 6-1 231 Jr. 8 Ryan Reynolds 6-2 230 Fr.
WR	2 Malcolm Kelly 12 Paul Thompson**	6-4 6-4	204 210	Fr. Jr.	СВ	13 Eric Bassey*** 6-1 200 Sr. 29 Jowahn Poteat*** 5-11 196 Sr.
QB	7 Rhett Bomar 12 Paul Thompson**	6-2 6-4	215 210	RFr. Jr.	FS	16 Lewis Baker* 6-3 203 So. 41 Darien Williams* 5-10 197 So.
RB	28 Adrian Peterson* 20 Kejuan Jones***	6-2 5-9	218 189	So. Sr.	SS	1 Reggie Smith 6-1 190 Fr. 16 Lewis Baker* 6-3 203 So.
FB	38 J.D. Runnels*** 40 Dane Zaslaw	6-0 6-0	237 242	Sr. So.	СВ	25 D.J. Wolfe* 5-11 196 So. 24 Marcus Walker* 5-10 197 So.
Specia	lists				K	32 Garrett Hartley* 5-9 182 So. 86 Matt Anderson 6-0 170 Fr.
KR	1 Reggie Smith 23 Allen Patrick 3 Jejuan Rankins	6-1 6-0 5-11	190 200 182	Fr. So. Sr.	Р	17 Cody Freeby* 6-2 221 So. 39 Mike Knall 5-10 175 So.
PR	3 Jejuan Rankins 20 Kejuan Jones	5-11 5-9	182 189	Sr. Sr.	DS	68 Jacob Rice*** 6-2 228 Sr. 67 Clint Gresham 6-3 225 Fr.

CAREER BESTS

CAREER SINGLE-GAME BESTS
Tackles .5, several, 2005 Tackles for loss 3, Texas Tech, 2005 Sacks .1, several, 2005 Interceptions na
PBU 2, Kansas, 2005 Fumble recoveries 1, Tulsa, 2005 Fumbles forced 2, Baylor, 2005
Rufus Alexander Tackles .13, Nebraska, 2005 Tackles for loss 4, Tulsa, Oklahoma State, 2005 Sacks .3, Nebraska, 2005 Interceptions 1, Kansas, 2004, 2005 PBU .2, TCU, 2005 Fumble recoveries .1, several
Remi Ayodele Tackles 3, twice Tackles for loss 2, Houston, 2004 Sacks 2, Houston, 2004 PBU 1, Colorado, 2004
Lewis Baker 8, Tulsa, 2005 Tackles 1, Kansas, 2005 Sacks 1, Kansas, 2005 Interceptions na PBU na Fumble recoveries na
Eric Bassey Tackles 6, twice Tackles for loss 2, twice Sacks 1, Texas A&M, 2002 Fumble recoveries 1, twice Interceptions 1, several Passes defended 2, Colorado, 2002
Larry Birdine 3, UCLA, 2003 Tackles 3, several Sacks 3, Baylor, 2004 Interceptions na Passes defended 1, several Fumble recoveries 1, Kansas State, 2004
Rhett Bomar Completions 24, Baylor, 2005 Attempts 42, Baylor, 2005 Passing yards 298, Texas A&M, 2005 TD Passes 1, several, 2005 Rushing attempts 15, UCLA, 2005 Rushing yards 67, Kansas State, 2005 Longest rush 42, Kansas State, 2005 Rushing touchdowns 1, twice
Steven Coleman Tackles 3, Tulsa, 2005 Tackles for loss 1, twice

Dusty Dvoracek Tackles 9, Air Force, 2001 Sacks 2, Texas Tech, 2002 Fumble recoveries 1, Washington State, 2002 Interceptions 1, Nebraska, 2005 PBU 1, Washington State, 2002
Joe Jon Finley 3, twice Receptions 3, twice Receiving yards 41, UCLA, 2005 Touchdown receptions 1, twice Long reception 24, Texas A&M, 2004
Cody Freeby Punts 8, TCU, 2005 Punting average 54.8, Texas A&M, 2005 Most punts 50+ yards 3, twice, 2005 Most punts inside the 20 3, TCU, 2005 Longest punt 70, Tulsa, 2005
Jacob Gutierrez Rushes 30, Baylor, 2005 Rushing yards 173, Baylor, 2003 Rushing touchdowns 2, Baylor, 2005 Receptions 2, twice Receiving yards 7, Texas, 2005
Nic HarrisTackles.7, Kansas State, 2005Sacks.1, Kansas State, 2005
Garrett Hartley Field goals made
Field goals attempted 3, twice, 2005 Long field goal 52, Texas, 2005 PAT made 6, Colorado, 2004 PAT attempted 6, Colorado, 2004
Long field goal
Long field goal .52, Texas, 2005 PAT made 6, Colorado, 2004 PAT attempted 6, Colorado, 2004 Donta Hickson 24, Texas A&M, 2003 Rushing attempts 24, Texas A&M, 2003 Rushing yards 131, Texas A&M, 2003 Rushing touchdowns 1, several Longest rush 27, Texas A&M, 2003 Longest TD rush 25, Oregon, 2004 Receptions 1, several Receiving yards .55, Texas, 2003

CAREER BESTS

Kejuan Jones	Jejuan Rankins
Rushing attempts	Receptions
Rushing yards	Receiving yards 67, Fresno State, 2003
Rushing touchdowns 4, Texas Tech, 2003	Touchdown receptions 2, North Texas, 2003
Longest rush	Long reception
Longest TD rush	2011g 1000ption
	LD Dumada
Receptions	J.D. Runnels
Longest reception	Rushing attempts
Receiving yards	Rushing yards
Touchdown receptions 1, Texas Tech, 2003	Longest rush
·	Receptions 6, Baylor, 2005
Malcolm Kelly	Receiving yards
Receptions	Touchdown receptions
Receiving yards	Todondown Todoptiono
	Dannia Cmith
TD receptions	Reggie Smith
Long reception	Tackles
	Sacks
Zach Latimer	Fumble recoveries
Tackles	Interceptions
Tackles for loss 2, Colorado, 2004	PBU 2, Oklahoma State, 2005
Sacks	
Interceptions	Calvin Thibodeaux
Fumble recoveries	Tackles
Fumble forced	Tackles for loss
	Sacks
James Moses	Interceptions
Receptions	Passes broken up
Receiving yards	Fumble recoveries 1, Kansas, 2005
Touchdown receptions	Fumbles forced
Long reception	
	Marcus Walker
Chijioke Onyenegecha	Tackles
Tackles	1001100
1 100NG3	
Tackles for loss	Darian Williams
Tackles for loss 3, Oklahoma State, 2005	Darien Williams
Tackles for loss 3, Oklahoma State, 2005 Sacks 1, Texas, 2004	Tackles
Tackles for loss 3, Oklahoma State, 2005 Sacks 1, Texas, 2004 Interceptions 1, Nebraska, 2005	
Tackles for loss 3, Oklahoma State, 2005 Sacks 1, Texas, 2004 Interceptions 1, Nebraska, 2005 Passes broken up 2, twice	Tackles
Tackles for loss 3, Oklahoma State, 2005 Sacks 1, Texas, 2004 Interceptions 1, Nebraska, 2005	Tackles
Tackles for loss 3, Oklahoma State, 2005 Sacks 1, Texas, 2004 Interceptions 1, Nebraska, 2005 Passes broken up 2, twice	Tackles
Tackles for loss 3, Oklahoma State, 2005 Sacks 1, Texas, 2004 Interceptions 1, Nebraska, 2005 Passes broken up 2, twice	Tackles
Tackles for loss 3, Oklahoma State, 2005 Sacks 1, Texas, 2004 Interceptions 1, Nebraska, 2005 Passes broken up 2, twice Fumble recoveries na Allen Patrick	Tackles .11, Texas Tech, 2005 Tackles for loss .1, TCU, 2005 Travis Wilson .9, Nebraska, 2004 Receptions .9, Nebraska, 2004 Receiving yards .135, Nebraska, 2004
Tackles for loss 3, Oklahoma State, 2005 Sacks 1, Texas, 2004 Interceptions 1, Nebraska, 2005 Passes broken up 2, twice Fumble recoveries na Allen Patrick Rushes 15, Baylor, 2005	Tackles .11, Texas Tech, 2005 Tackles for loss .1, TCU, 2005 Travis Wilson .9, Nebraska, 2004 Receptions .9, Nebraska, 2004 Receiving yards .135, Nebraska, 2004 Touchdown receptions .2, several
Tackles for loss 3, Oklahoma State, 2005 Sacks 1, Texas, 2004 Interceptions 1, Nebraska, 2005 Passes broken up 2, twice Fumble recoveries na Allen Patrick 15, Baylor, 2005 Rushing Yards 49, Baylor, 2003	Tackles .11, Texas Tech, 2005 Tackles for loss .1, TCU, 2005 Travis Wilson .9, Nebraska, 2004 Receptions .9, Nebraska, 2004 Receiving yards .135, Nebraska, 2004
Tackles for loss 3, Oklahoma State, 2005 Sacks 1, Texas, 2004 Interceptions 1, Nebraska, 2005 Passes broken up 2, twice Fumble recoveries na Allen Patrick 15, Baylor, 2005 Rushes 15, Baylor, 2003 Rushing Yards 49, Baylor, 2003 Rushing Touchdowns 1, Texas A&M, 2005	Tackles
Tackles for loss 3, Oklahoma State, 2005 Sacks 1, Texas, 2004 Interceptions 1, Nebraska, 2005 Passes broken up 2, twice Fumble recoveries na Allen Patrick 15, Baylor, 2005 Rushes 15, Baylor, 2003 Rushing Yards 49, Baylor, 2003 Rushing Touchdowns 1, Texas A&M, 2005 Receptions 2, Kansas, 2005	Tackles
Tackles for loss 3, Oklahoma State, 2005 Sacks 1, Texas, 2004 Interceptions 1, Nebraska, 2005 Passes broken up 2, twice Fumble recoveries na Allen Patrick 15, Baylor, 2005 Rushes 15, Baylor, 2003 Rushing Yards 49, Baylor, 2003 Rushing Touchdowns 1, Texas A&M, 2005 Receptions 2, Kansas, 2005 Receiving Yards 12, Baylor, 2005	Tackles
Tackles for loss 3, Oklahoma State, 2005 Sacks 1, Texas, 2004 Interceptions 1, Nebraska, 2005 Passes broken up 2, twice Fumble recoveries na Allen Patrick 15, Baylor, 2005 Rushes 15, Baylor, 2003 Rushing Yards 49, Baylor, 2003 Rushing Touchdowns 1, Texas A&M, 2005 Receptions 2, Kansas, 2005 Receiving Yards 12, Baylor, 2005 Kickoff Returns 2, Texas A&M, 2005	Tackles
Tackles for loss 3, Oklahoma State, 2005 Sacks 1, Texas, 2004 Interceptions 1, Nebraska, 2005 Passes broken up 2, twice Fumble recoveries na Allen Patrick 15, Baylor, 2005 Rushes 15, Baylor, 2003 Rushing Yards 49, Baylor, 2003 Rushing Touchdowns 1, Texas A&M, 2005 Receptions 2, Kansas, 2005 Receiving Yards 12, Baylor, 2005	Tackles
Tackles for loss 3, Oklahoma State, 2005 Sacks 1, Texas, 2004 Interceptions 1, Nebraska, 2005 Passes broken up 2, twice Fumble recoveries na Allen Patrick 15, Baylor, 2005 Rushes 15, Baylor, 2003 Rushing Yards 49, Baylor, 2003 Rushing Touchdowns 1, Texas A&M, 2005 Receptions 2, Kansas, 2005 Receiving Yards 12, Baylor, 2005 Kickoff Returns 2, Texas A&M, 2005 Longest kickoff return 22, Texas A&M, 2005	Tackles 11, Texas Tech, 2005 Tackles for loss 1, TCU, 2005 Travis Wilson Receptions 9, Nebraska, 2004 Receiving yards 135, Nebraska, 2004 Touchdown receptions 2, several Long reception 41, twice D.J. Wolfe 13, Houston, 2004 Rushing attempts 13, Houston, 2004 Rushing yards 63, Houston, 2004 Receptions 2, Houston, 2004 Receiving yards 31, Houston, 2004
Tackles for loss 3, Oklahoma State, 2005 Sacks 1, Texas, 2004 Interceptions 1, Nebraska, 2005 Passes broken up 2, twice Fumble recoveries na Allen Patrick 15, Baylor, 2005 Rushes 15, Baylor, 2003 Rushing Yards 49, Baylor, 2003 Rushing Touchdowns 1, Texas A&M, 2005 Receptions 2, Kansas, 2005 Receiving Yards 12, Baylor, 2005 Kickoff Returns 2, Texas A&M, 2005 Longest kickoff return 22, Texas A&M, 2005 Carl Pendleton	Tackles 11, Texas Tech, 2005 Tackles for loss 1, TCU, 2005 Travis Wilson Receptions 9, Nebraska, 2004 Receiving yards 135, Nebraska, 2004 Touchdown receptions 2, several Long reception 41, twice D.J. Wolfe 13, Houston, 2004 Rushing attempts 13, Houston, 2004 Rushing yards 63, Houston, 2004 Receptions 2, Houston, 2004 Receiving yards 31, Houston, 2004 Tackles 12, Tulsa, 2005
Tackles for loss 3, Oklahoma State, 2005 Sacks 1, Texas, 2004 Interceptions 1, Nebraska, 2005 Passes broken up 2, twice Fumble recoveries na Allen Patrick 15, Baylor, 2005 Rushes 15, Baylor, 2003 Rushing Yards 49, Baylor, 2003 Rushing Touchdowns 1, Texas A&M, 2005 Receptions 2, Kansas, 2005 Receiving Yards 12, Baylor, 2005 Kickoff Returns 2, Texas A&M, 2005 Longest kickoff return 22, Texas A&M, 2005	Tackles 11, Texas Tech, 2005 Tackles for loss 1, TCU, 2005 Travis Wilson Receptions 9, Nebraska, 2004 Receiving yards 135, Nebraska, 2004 Touchdown receptions 2, several Long reception 41, twice D.J. Wolfe 13, Houston, 2004 Rushing attempts 13, Houston, 2004 Rushing yards 63, Houston, 2004 Receptions 2, Houston, 2004 Receiving yards 31, Houston, 2004 Tackles 12, Tulsa, 2005
Tackles for loss 3, Oklahoma State, 2005 Sacks 1, Texas, 2004 Interceptions 1, Nebraska, 2005 Passes broken up 2, twice Fumble recoveries na Allen Patrick 15, Baylor, 2005 Rushing Yards 49, Baylor, 2003 Rushing Touchdowns 1, Texas A&M, 2005 Receptions 2, Kansas, 2005 Receiving Yards 12, Baylor, 2005 Kickoff Returns 2, Texas A&M, 2005 Longest kickoff return 22, Texas A&M, 2005 Carl Pendleton 4, Texas, 2004	Tackles 11, Texas Tech, 2005 Tackles for loss 1, TCU, 2005 Travis Wilson Receptions 9, Nebraska, 2004 Receiving yards 135, Nebraska, 2004 Touchdown receptions 2, several Long reception 41, twice D.J. Wolfe 13, Houston, 2004 Rushing attempts 13, Houston, 2004 Receptions 2, Houston, 2004 Receiving yards 31, Houston, 2004 Tackles 12, Tulsa, 2005 Interceptions 1, Kansas, 2005
Tackles for loss 3, Oklahoma State, 2005 Sacks 1, Texas, 2004 Interceptions 1, Nebraska, 2005 Passes broken up 2, twice Fumble recoveries na Allen Patrick 15, Baylor, 2005 Rushes 15, Baylor, 2003 Rushing Yards 49, Baylor, 2003 Rushing Touchdowns 1, Texas A&M, 2005 Receptions 2, Kansas, 2005 Receiving Yards 12, Baylor, 2005 Kickoff Returns 2, Texas A&M, 2005 Longest kickoff return 22, Texas A&M, 2005 Carl Pendleton 3, 4, Texas, 2004 Tackles 4, Texas, 2004 Tackles for loss 1, several	Tackles .11, Texas Tech, 2005 Tackles for loss .1, TCU, 2005 Travis Wilson Receptions .9, Nebraska, 2004 Receiving yards .135, Nebraska, 2004 Touchdown receptions .2, several Long reception .41, twice D.J. Wolfe Rushing attempts .13, Houston, 2004 Rushing yards .63, Houston, 2004 Receptions .2, Houston, 2004 Receiving yards .31, Houston, 2004 Tackles .12, Tulsa, 2005 Interceptions .1, Kansas, 2005 Longest INT return .65 (TD), Kansas, 2005
Tackles for loss 3, Oklahoma State, 2005 Sacks 1, Texas, 2004 Interceptions 1, Nebraska, 2005 Passes broken up 2, twice Fumble recoveries na Allen Patrick 15, Baylor, 2005 Rushing Yards 49, Baylor, 2003 Rushing Touchdowns 1, Texas A&M, 2005 Receptions 2, Kansas, 2005 Receiving Yards 12, Baylor, 2005 Kickoff Returns 2, Texas A&M, 2005 Longest kickoff return 22, Texas A&M, 2005 Carl Pendleton 3, Several Tackles 1, several Sacks 1, twice	Tackles .11, Texas Tech, 2005 Tackles for loss .1, TCU, 2005 Travis Wilson Receptions .9, Nebraska, 2004 Receiving yards .135, Nebraska, 2004 Touchdown receptions .2, several Long reception .41, twice D.J. Wolfe .13, Houston, 2004 Rushing attempts .63, Houston, 2004 Receptions .2, Houston, 2004 Receiving yards .31, Houston, 2004 Tackles .12, Tulsa, 2005 Interceptions .1, Kansas, 2005 Longest INT return .65 (TD), Kansas, 2005 TFL .2, Tulsa, 2005
Tackles for loss 3, Oklahoma State, 2005 Sacks 1, Texas, 2004 Interceptions 1, Nebraska, 2005 Passes broken up 2, twice Fumble recoveries na Allen Patrick 15, Baylor, 2005 Rushing Yards 49, Baylor, 2003 Rushing Touchdowns 1, Texas A&M, 2005 Receptions 2, Kansas, 2005 Receiving Yards 12, Baylor, 2005 Kickoff Returns 2, Texas A&M, 2005 Longest kickoff return 22, Texas A&M, 2005 Carl Pendleton 3, several Tackles 1, several Sacks 1, twice Interceptions na	Tackles .11, Texas Tech, 2005 Tackles for loss .1, TCU, 2005 Travis Wilson Receptions .9, Nebraska, 2004 Receiving yards .135, Nebraska, 2004 Touchdown receptions .2, several Long reception .41, twice D.J. Wolfe Rushing attempts .13, Houston, 2004 Rushing yards .63, Houston, 2004 Receptions .2, Houston, 2004 Receiving yards .31, Houston, 2004 Tackles .12, Tulsa, 2005 Interceptions .1, Kansas, 2005 Longest INT return .65 (TD), Kansas, 2005 TFL .2, Tulsa, 2005 Sacks .1, Tulsa, 2005
Tackles for loss 3, Oklahoma State, 2005 Sacks 1, Texas, 2004 Interceptions 1, Nebraska, 2005 Passes broken up 2, twice Fumble recoveries na Allen Patrick 15, Baylor, 2005 Rushing Yards 49, Baylor, 2003 Rushing Touchdowns 1, Texas A&M, 2005 Receptions 2, Kansas, 2005 Receiving Yards 12, Baylor, 2005 Kickoff Returns 2, Texas A&M, 2005 Longest kickoff return 22, Texas A&M, 2005 Carl Pendleton 22, Texas A&M, 2005 Tackles 4, Texas, 2004 Tackles for loss 1, several Sacks 1, twice Interceptions na Passes broken up na	Tackles .11, Texas Tech, 2005 Tackles for loss .1, TCU, 2005 Travis Wilson Receptions .9, Nebraska, 2004 Receiving yards .135, Nebraska, 2004 Touchdown receptions .2, several Long reception .41, twice D.J. Wolfe .13, Houston, 2004 Rushing attempts .63, Houston, 2004 Receptions .2, Houston, 2004 Receiving yards .31, Houston, 2004 Tackles .12, Tulsa, 2005 Interceptions .1, Kansas, 2005 Longest INT return .65 (TD), Kansas, 2005 TFL .2, Tulsa, 2005
Tackles for loss 3, Oklahoma State, 2005 Sacks 1, Texas, 2004 Interceptions 1, Nebraska, 2005 Passes broken up 2, twice Fumble recoveries na Allen Patrick 15, Baylor, 2005 Rushes 15, Baylor, 2005 Rushing Yards 49, Baylor, 2003 Rushing Touchdowns 1, Texas A&M, 2005 Receptions 2, Kansas, 2005 Receiving Yards 12, Baylor, 2005 Kickoff Returns 2, Texas A&M, 2005 Longest kickoff return 22, Texas A&M, 2005 Carl Pendleton 3, several Tackles for loss 1, several Sacks 1, twice Interceptions na	Tackles .11, Texas Tech, 2005 Tackles for loss .1, TCU, 2005 Travis Wilson Receptions .9, Nebraska, 2004 Receiving yards .135, Nebraska, 2004 Touchdown receptions .2, several Long reception .41, twice D.J. Wolfe Rushing attempts .13, Houston, 2004 Rushing yards .63, Houston, 2004 Receptions .2, Houston, 2004 Receiving yards .31, Houston, 2004 Tackles .12, Tulsa, 2005 Interceptions .1, Kansas, 2005 Longest INT return .65 (TD), Kansas, 2005 TFL .2, Tulsa, 2005 Sacks .1, Tulsa, 2005
Tackles for loss. 3, Oklahoma State, 2005 Sacks 1, Texas, 2004 Interceptions 1, Nebraska, 2005 Passes broken up. 2, twice Fumble recoveries na Allen Patrick 15, Baylor, 2005 Rushes 15, Baylor, 2005 Rushing Yards 49, Baylor, 2003 Rushing Touchdowns 1, Texas A&M, 2005 Receptions 2, Kansas, 2005 Receiving Yards 12, Baylor, 2005 Kickoff Returns 2, Texas A&M, 2005 Longest kickoff return 22, Texas A&M, 2005 Carl Pendleton 22, Texas A&M, 2005 Tackles 4, Texas, 2004 Tackles for loss 1, several Sacks 1, twice Interceptions na Passes broken up na Fumble recoveries na	Tackles .11, Texas Tech, 2005 Tackles for loss .1, TCU, 2005 Travis Wilson Receptions .9, Nebraska, 2004 Receiving yards .135, Nebraska, 2004 Touchdown receptions .2, several Long reception .41, twice D.J. Wolfe Rushing attempts .13, Houston, 2004 Rushing yards .63, Houston, 2004 Receptions .2, Houston, 2004 Receiving yards .31, Houston, 2004 Tackles .12, Tulsa, 2005 Interceptions .1, Kansas, 2005 Longest INT return .65 (TD), Kansas, 2005 TFL .2, Tulsa, 2005 Sacks .1, Tulsa, 2005
Tackles for loss 3, Oklahoma State, 2005 Sacks 1, Texas, 2004 Interceptions 1, Nebraska, 2005 Passes broken up 2, twice Fumble recoveries na Allen Patrick 15, Baylor, 2005 Rushing Yards 49, Baylor, 2003 Rushing Touchdowns 1, Texas A&M, 2005 Receptions 2, Kansas, 2005 Receiving Yards 12, Baylor, 2005 Kickoff Returns 2, Texas A&M, 2005 Longest kickoff return 22, Texas A&M, 2005 Carl Pendleton 22, Texas A&M, 2005 Tackles 4, Texas, 2004 Tackles for loss 1, several Sacks 1, twice Interceptions na Passes broken up na Fumble recoveries na Adrian Peterson	Tackles .11, Texas Tech, 2005 Tackles for loss .1, TCU, 2005 Travis Wilson Receptions .9, Nebraska, 2004 Receiving yards .135, Nebraska, 2004 Touchdown receptions .2, several Long reception .41, twice D.J. Wolfe Rushing attempts .13, Houston, 2004 Rushing yards .63, Houston, 2004 Receptions .2, Houston, 2004 Receiving yards .31, Houston, 2004 Tackles .12, Tulsa, 2005 Interceptions .1, Kansas, 2005 Longest INT return .65 (TD), Kansas, 2005 TFL .2, Tulsa, 2005 Sacks .1, Tulsa, 2005
Tackles for loss 3, Oklahoma State, 2005 Sacks 1, Texas, 2004 Interceptions 1, Nebraska, 2005 Passes broken up 2, twice Fumble recoveries na Allen Patrick 15, Baylor, 2005 Rushing Yards 49, Baylor, 2003 Rushing Touchdowns 1, Texas A&M, 2005 Receptions 2, Kansas, 2005 Receiving Yards 12, Baylor, 2005 Kickoff Returns 2, Texas A&M, 2005 Longest kickoff return 22, Texas A&M, 2005 Carl Pendleton 22, Texas A&M, 2005 Tackles 4, Texas, 2004 Tackles for loss 1, several Sacks 1, twice Interceptions na Passes broken up na Fumble recoveries na Adrian Peterson Rushing attempts 36, Kansas State, 2004	Tackles .11, Texas Tech, 2005 Tackles for loss .1, TCU, 2005 Travis Wilson Receptions .9, Nebraska, 2004 Receiving yards .135, Nebraska, 2004 Touchdown receptions .2, several Long reception .41, twice D.J. Wolfe Rushing attempts .13, Houston, 2004 Rushing yards .63, Houston, 2004 Receptions .2, Houston, 2004 Receiving yards .31, Houston, 2004 Tackles .12, Tulsa, 2005 Interceptions .1, Kansas, 2005 Longest INT return .65 (TD), Kansas, 2005 TFL .2, Tulsa, 2005 Sacks .1, Tulsa, 2005
Tackles for loss 3, Oklahoma State, 2005 Sacks 1, Texas, 2004 Interceptions 1, Nebraska, 2005 Passes broken up 2, twice Fumble recoveries na Allen Patrick 15, Baylor, 2005 Rushing Yards 49, Baylor, 2003 Rushing Touchdowns 1, Texas A&M, 2005 Receptions 2, Kansas, 2005 Receiving Yards 12, Baylor, 2005 Kickoff Returns 2, Texas A&M, 2005 Longest kickoff return 22, Texas A&M, 2005 Carl Pendleton 22, Texas A&M, 2005 Tackles 4, Texas, 2004 Tackles for loss 1, several Sacks 1, twice Interceptions na Passes broken up na Fumble recoveries na Adrian Peterson Rushing attempts 36, Kansas State, 2004 Rushing yards 249, Oklahoma State, 2004	Tackles .11, Texas Tech, 2005 Tackles for loss .1, TCU, 2005 Travis Wilson Receptions .9, Nebraska, 2004 Receiving yards .135, Nebraska, 2004 Touchdown receptions .2, several Long reception .41, twice D.J. Wolfe Rushing attempts .13, Houston, 2004 Rushing yards .63, Houston, 2004 Receptions .2, Houston, 2004 Receiving yards .31, Houston, 2004 Tackles .12, Tulsa, 2005 Interceptions .1, Kansas, 2005 Longest INT return .65 (TD), Kansas, 2005 TFL .2, Tulsa, 2005 Sacks .1, Tulsa, 2005
Tackles for loss 3, Oklahoma State, 2005 Sacks 1, Texas, 2004 Interceptions 1, Nebraska, 2005 Passes broken up 2, twice Fumble recoveries na Allen Patrick 15, Baylor, 2005 Rushing Yards 49, Baylor, 2005 Rushing Touchdowns 1, Texas A&M, 2005 Receptions 2, Kansas, 2005 Receiving Yards 12, Baylor, 2005 Kickoff Returns 2, Texas A&M, 2005 Longest kickoff return 22, Texas A&M, 2005 Carl Pendleton 22, Texas A&M, 2005 Tackles 4, Texas, 2004 Tackles for loss 1, several Sacks 1, twice Interceptions na Passes broken up na Fumble recoveries na Adrian Peterson Rushing attempts 36, Kansas State, 2004 Rushing touchdowns 3, three times	Tackles .11, Texas Tech, 2005 Tackles for loss .1, TCU, 2005 Travis Wilson Receptions .9, Nebraska, 2004 Receiving yards .135, Nebraska, 2004 Touchdown receptions .2, several Long reception .41, twice D.J. Wolfe Rushing attempts .13, Houston, 2004 Rushing yards .63, Houston, 2004 Receptions .2, Houston, 2004 Receiving yards .31, Houston, 2004 Tackles .12, Tulsa, 2005 Interceptions .1, Kansas, 2005 Longest INT return .65 (TD), Kansas, 2005 TFL .2, Tulsa, 2005 Sacks .1, Tulsa, 2005
Tackles for loss 3, Oklahoma State, 2005 Sacks 1, Texas, 2004 Interceptions 1, Nebraska, 2005 Passes broken up 2, twice Fumble recoveries na Allen Patrick 15, Baylor, 2005 Rushing Yards 49, Baylor, 2005 Rushing Touchdowns 1, Texas A&M, 2005 Receptions 2, Kansas, 2005 Receiving Yards 12, Baylor, 2005 Kickoff Returns 2, Texas A&M, 2005 Longest kickoff return 22, Texas A&M, 2005 Carl Pendleton 22, Texas A&M, 2005 Tackles 4, Texas, 2004 Tackles for loss 1, several Sacks 1, twice Interceptions na Passes broken up na Fumble recoveries na Adrian Peterson Rushing attempts 36, Kansas State, 2004 Rushing touchdowns 3, three times	Tackles .11, Texas Tech, 2005 Tackles for loss .1, TCU, 2005 Travis Wilson Receptions .9, Nebraska, 2004 Receiving yards .135, Nebraska, 2004 Touchdown receptions .2, several Long reception .41, twice D.J. Wolfe Rushing attempts .13, Houston, 2004 Rushing yards .63, Houston, 2004 Receptions .2, Houston, 2004 Receiving yards .31, Houston, 2004 Tackles .12, Tulsa, 2005 Interceptions .1, Kansas, 2005 Longest INT return .65 (TD), Kansas, 2005 TFL .2, Tulsa, 2005 Sacks .1, Tulsa, 2005
Tackles for loss 3, Oklahoma State, 2005 Sacks 1, Texas, 2004 Interceptions 1, Nebraska, 2005 Passes broken up 2, twice Fumble recoveries na Allen Patrick 15, Baylor, 2005 Rushing Yards 49, Baylor, 2003 Rushing Touchdowns 1, Texas A&M, 2005 Receptions 2, Kansas, 2005 Receiving Yards 12, Baylor, 2005 Kickoff Returns 2, Texas A&M, 2005 Longest kickoff return 22, Texas A&M, 2005 Carl Pendleton 22, Texas A&M, 2005 Tackles for loss 1, several Sacks 1, twice Interceptions na Passes broken up na Fumble recoveries na Adrian Peterson Rushing attempts 36, Kansas State, 2004 Rushing touchdowns 3, three times Longest rush 84, Oklahoma State, 2005	Tackles .11, Texas Tech, 2005 Tackles for loss .1, TCU, 2005 Travis Wilson Receptions .9, Nebraska, 2004 Receiving yards .135, Nebraska, 2004 Touchdown receptions .2, several Long reception .41, twice D.J. Wolfe Rushing attempts .13, Houston, 2004 Rushing yards .63, Houston, 2004 Receptions .2, Houston, 2004 Receiving yards .31, Houston, 2004 Tackles .12, Tulsa, 2005 Interceptions .1, Kansas, 2005 Longest INT return .65 (TD), Kansas, 2005 TFL .2, Tulsa, 2005 Sacks .1, Tulsa, 2005
Tackles for loss 3, Oklahoma State, 2005 Sacks 1, Texas, 2004 Interceptions 1, Nebraska, 2005 Passes broken up 2, twice Fumble recoveries na Allen Patrick 15, Baylor, 2005 Rushing Yards 49, Baylor, 2003 Rushing Touchdowns 1, Texas A&M, 2005 Receptions 2, Kansas, 2005 Receiving Yards 12, Baylor, 2005 Kickoff Returns 2, Texas A&M, 2005 Longest kickoff return 22, Texas A&M, 2005 Carl Pendleton 22, Texas A&M, 2005 Tackles 4, Texas, 2004 Tackles for loss 1, several Sacks 1, twice Interceptions na Passes broken up na Fumble recoveries na Adrian Peterson Rushing attempts 36, Kansas State, 2004 Rushing touchdowns 3, three times Longest rush 84, Oklahoma State, 2005 Longest TD rush 84, Oklahoma State, 2005	Tackles .11, Texas Tech, 2005 Tackles for loss .1, TCU, 2005 Travis Wilson Receptions .9, Nebraska, 2004 Receiving yards .135, Nebraska, 2004 Touchdown receptions .2, several Long reception .41, twice D.J. Wolfe Rushing attempts .13, Houston, 2004 Rushing yards .63, Houston, 2004 Receptions .2, Houston, 2004 Receiving yards .31, Houston, 2004 Tackles .12, Tulsa, 2005 Interceptions .1, Kansas, 2005 Longest INT return .65 (TD), Kansas, 2005 TFL .2, Tulsa, 2005 Sacks .1, Tulsa, 2005
Tackles for loss 3, Oklahoma State, 2005 Sacks 1, Texas, 2004 Interceptions 1, Nebraska, 2005 Passes broken up 2, twice Fumble recoveries na Allen Patrick 15, Baylor, 2005 Rushing Yards 49, Baylor, 2003 Rushing Touchdowns 1, Texas A&M, 2005 Receptions 2, Kansas, 2005 Receiving Yards 12, Baylor, 2005 Kickoff Returns 2, Texas A&M, 2005 Longest kickoff return 22, Texas A&M, 2005 Carl Pendleton 22, Texas A&M, 2005 Tackles 4, Texas, 2004 Tackles for loss 1, several Sacks 1, twice Interceptions na Passes broken up na Fumble recoveries na Adrian Peterson Rushing attempts 36, Kansas State, 2004 Rushing touchdowns 3, three times Longest rush 84, Oklahoma State, 2005 Longest TD rush 84, Oklahoma State, 2005 Receptions 2, twice	Tackles .11, Texas Tech, 2005 Tackles for loss .1, TCU, 2005 Travis Wilson Receptions .9, Nebraska, 2004 Receiving yards .135, Nebraska, 2004 Touchdown receptions .2, several Long reception .41, twice D.J. Wolfe Rushing attempts .13, Houston, 2004 Rushing yards .63, Houston, 2004 Receptions .2, Houston, 2004 Receiving yards .31, Houston, 2004 Tackles .12, Tulsa, 2005 Interceptions .1, Kansas, 2005 Longest INT return .65 (TD), Kansas, 2005 TFL .2, Tulsa, 2005 Sacks .1, Tulsa, 2005
Tackles for loss 3, Oklahoma State, 2005 Sacks 1, Texas, 2004 Interceptions 1, Nebraska, 2005 Passes broken up 2, twice Fumble recoveries na Allen Patrick 15, Baylor, 2005 Rushing Yards 49, Baylor, 2003 Rushing Touchdowns 1, Texas A&M, 2005 Receptions 2, Kansas, 2005 Receiving Yards 12, Baylor, 2005 Kickoff Returns 2, Texas A&M, 2005 Longest kickoff return 22, Texas A&M, 2005 Carl Pendleton 22, Texas A&M, 2005 Tackles 4, Texas, 2004 Tackles for loss 1, several Sacks 1, twice Interceptions na Passes broken up na Fumble recoveries na Adrian Peterson Rushing attempts 36, Kansas State, 2004 Rushing touchdowns 3, three times Longest rush 84, Oklahoma State, 2005 Longest TD rush 84, Oklahoma State, 2005	Tackles .11, Texas Tech, 2005 Tackles for loss .1, TCU, 2005 Travis Wilson Receptions .9, Nebraska, 2004 Receiving yards .135, Nebraska, 2004 Touchdown receptions .2, several Long reception .41, twice D.J. Wolfe Rushing attempts .13, Houston, 2004 Rushing yards .63, Houston, 2004 Receptions .2, Houston, 2004 Receiving yards .31, Houston, 2004 Tackles .12, Tulsa, 2005 Interceptions .1, Kansas, 2005 Longest INT return .65 (TD), Kansas, 2005 TFL .2, Tulsa, 2005 Sacks .1, Tulsa, 2005